

#### **Instructions for Desktop & Laptop Computers**

- \*Users must download Adobe Acrobat Reader to view PDFs (http://www.adobe.com/).
- \*Steps for mobile device users begin on page 4.
- 1. Go to www.eips.ca/board-meeting-documents.
- 2. Click the title of the applicable Board Package to open the file.

#### Agendas, Minutes & Highlights

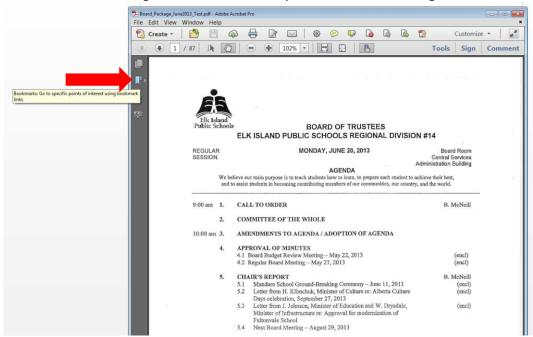
Board Meeting minutes will be posted following ratification. For archived information please contact the Recording Secretary at (780) 417-8203.

#### For the 2013/2014 School Year

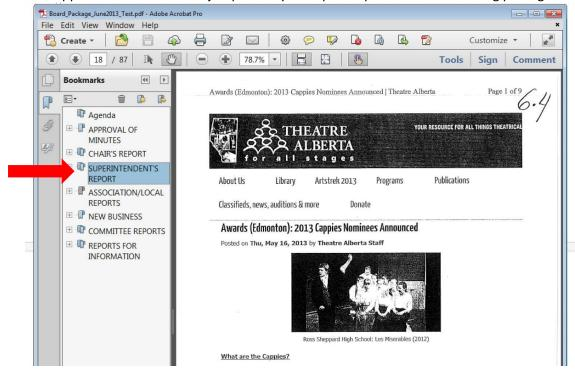
Dates	Agendas	Board Packages	Minutes	Highlights
Aug. 29, 2013	Agenda		Minutes Aug	Board
	Aug 29,		29, 2013	<b>Highlights</b>
	2013			Aug 29/13
Sept. 19, 2013	Agenda		Minutes	Board
	Nept. 19,		September	Highlights
	2013		19, 2013	Sep 19/13
Oct. 25, 2013	Agenda		Minutes	Board
Special	∠ Oct. 25,		Special	Highlights
	2013		Meeting	Oct 25/13
Meeting			October 3,	
			2013	
Oct. 31, 2013	Agenda		TBD	
	∠ Oct. 31,			Board
	2013 - Reg			
				Highlights Oct 31/13
Oct. 31, 2013	Agenda		TBD	
Organizational	P Oct. 31,			
Organizational	2013 - Org			
Meeting				
Nov. 20, 2013	TBD	Board	TBD	TBD
(Wed)		Package		
		Nov. 20,		
		2013		



3. Click the **bookmark icon** along the left-hand side to open the bookmarks navigation menu.

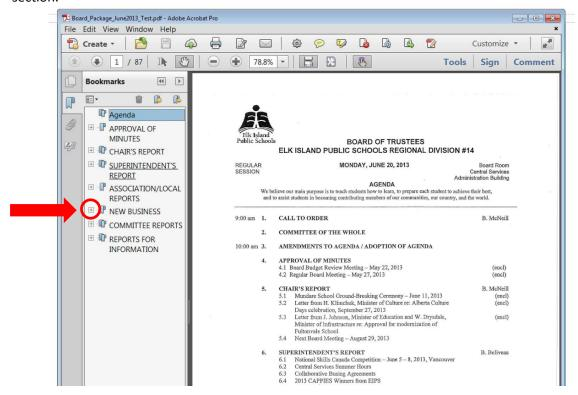


4. Click the applicable section title to jump directly to a specific portion of the meeting package.

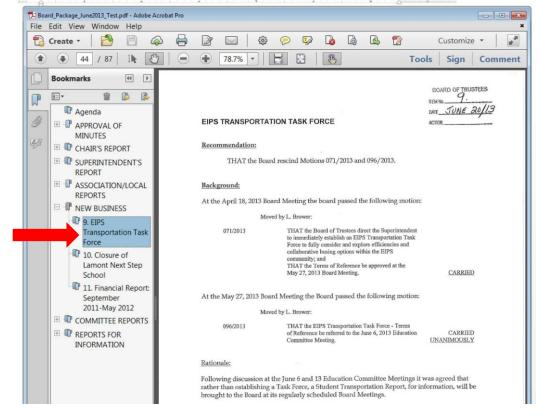




5. Click the + *icon* beside any section title to view the list of individual agenda items within that section.



6. Click the applicable agenda item title to jump directly to that portion of the meeting package.





#### **Instructions for Mobile Devices**

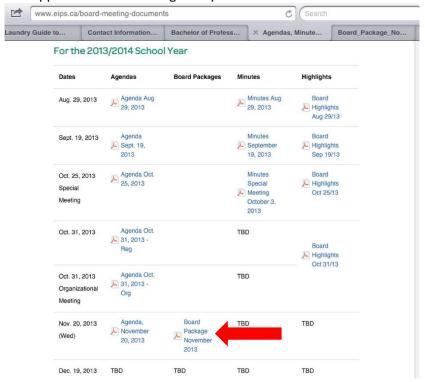
\*Bookmarks will only be visible on large-scale mobile devices (e.g., iPads). To ensure you are able to access and navigate the bookmarks in these PDFs, please download an app to read Adobe files (e.g., Adobe Reader for iPad or iBooks).






\*Without an appropriate app, or on smaller devices such as iPhones, you will not be able to quickly move from section to section using the bookmarks. You will still be able to read the file; however, you will have to scroll through the full document manually.

- 1. Go to www.eips.ca/board-meeting-documents.
- 2. Click the title of the applicable Board Package to open the file.

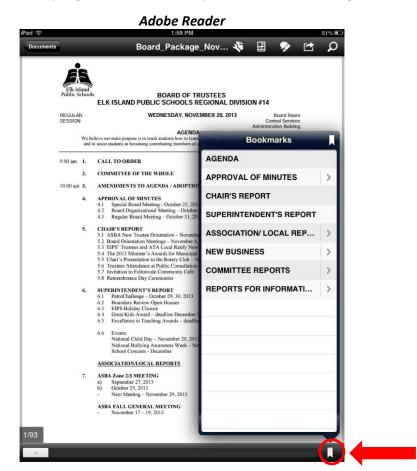




3. If you want to navigate using the bookmarks created, open the file in Adobe Reader or iBooks.

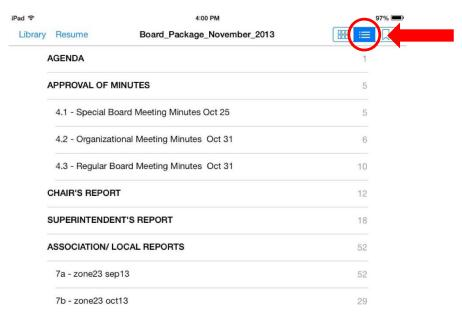


4. Click the **bookmark icon** (in Adobe Reader: near the bottom, right-hand corner) or the **bookmark menu** (in iBooks: near the top, right-hand corner) to open the bookmarks navigation menu.

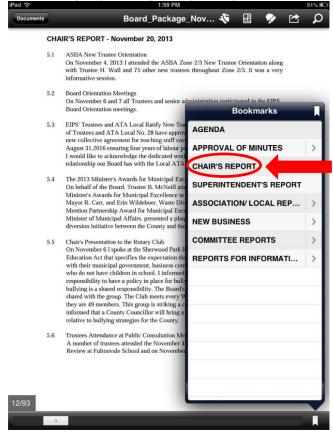




#### iBooks

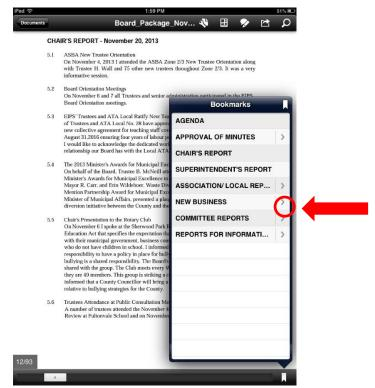


5. Click the applicable section title to jump directly to a specific portion of the meeting package.





6. Click the > *icon* beside any section title to view the list of individual agenda items within that



7. Click the applicable agenda item title to jump directly to that portion of the meeting package.

