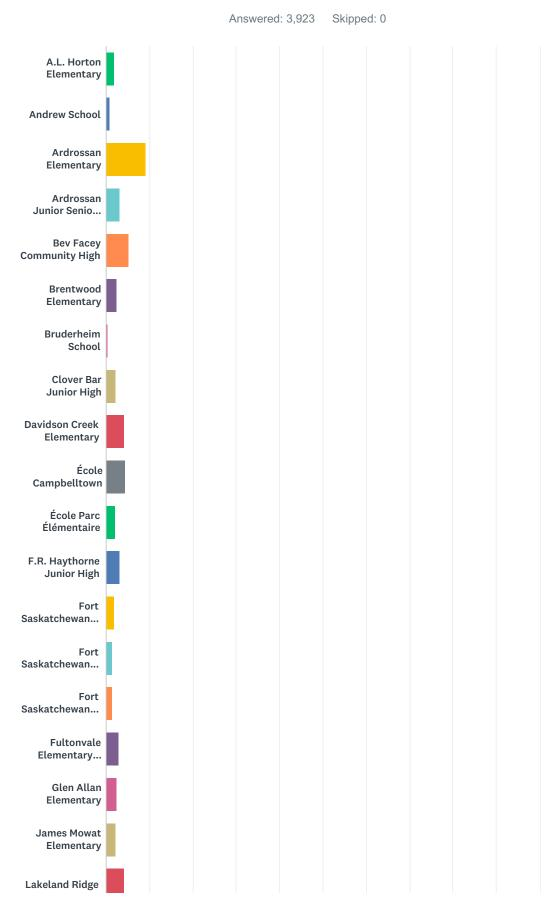
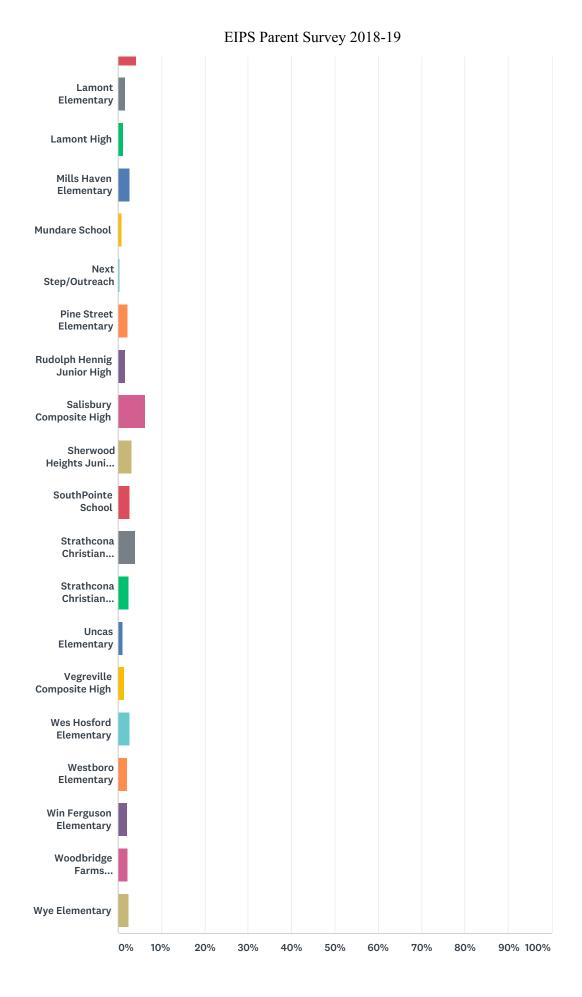
#### Q1 What school does your child currently attend?

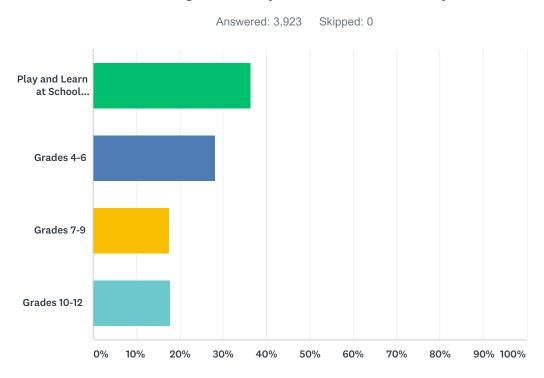




ANSWER CHOICES	RESPONSES	
A.L. Horton Elementary	1.81%	71
Andrew School	0.89%	35
Ardrossan Elementary	9.23%	362
Ardrossan Junior Senior High	3.21%	126
Bev Facey Community High	5.23%	205
Brentwood Elementary	2.55%	100
Bruderheim School	0.43%	17
Clover Bar Junior High	2.27%	89
Davidson Creek Elementary	4.28%	168
École Campbelltown	4.49%	176
École Parc Élémentaire	2.06%	81
F.R. Haythorne Junior High	3.06%	120
Fort Saskatchewan Christian	1.96%	77
Fort Saskatchewan Elementary	1.53%	60
Fort Saskatchewan Senior High	1.55%	61
Fultonvale Elementary Junior High	2.96%	116
Glen Allan Elementary	2.60%	102
James Mowat Elementary	2.37%	93
Lakeland Ridge	4.15%	163
Lamont Elementary	1.63%	64
Lamont High	1.35%	53
Mills Haven Elementary	2.70%	106
Mundare School	0.79%	31
Next Step/Outreach	0.43%	17
Pine Street Elementary	2.32%	91
Rudolph Hennig Junior High	1.58%	62
Salisbury Composite High	6.19%	243
Sherwood Heights Junior High	3.06%	120
SouthPointe School	2.73%	107
Strathcona Christian Academy Elementary	3.95%	155
Strathcona Christian Academy Secondary	2.55%	100
Uncas Elementary	1.10%	43
Vegreville Composite High	1.45%	57
Wes Hosford Elementary	2.65%	104

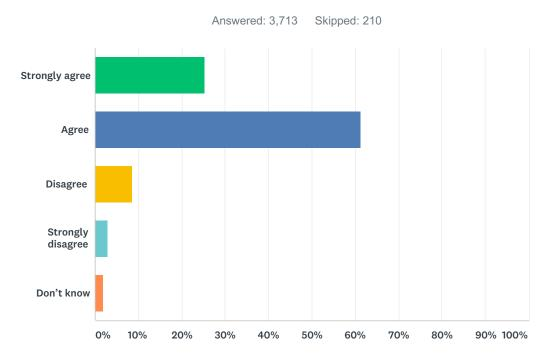
Westboro Elementary	2.04%	80
Win Ferguson Elementary	2.04%	80
Woodbridge Farms Elementary	2.29%	90
Wye Elementary	2.50%	98
TOTAL		3,923

### Q2 What grade is your child currently in?



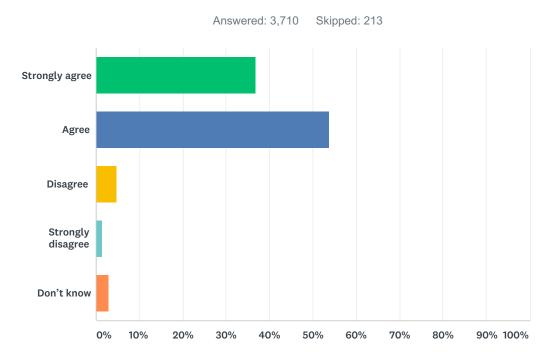
ANSWER CHOICES	RESPONSES	
Play and Learn at School (PALS)KindergartenGrades 1-3	36.50%	1,432
Grades 4-6	28.14%	1,104
Grades 7-9	17.49%	686
Grades 10-12	17.87%	701
TOTAL		3,923

### Q3 My child's individual needs are met.



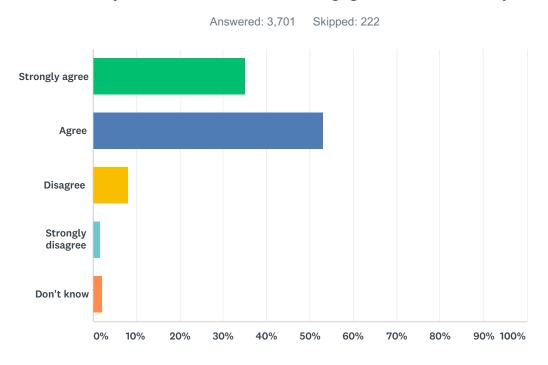
ANSWER CHOICES	RESPONSES	
Strongly agree	25.37%	942
Agree	61.30%	2,276
Disagree	8.65%	321
Strongly disagree	2.88%	107
Don't know	1.80%	67
TOTAL		3,713

### Q4 My child is encouraged at school to do his or her best.



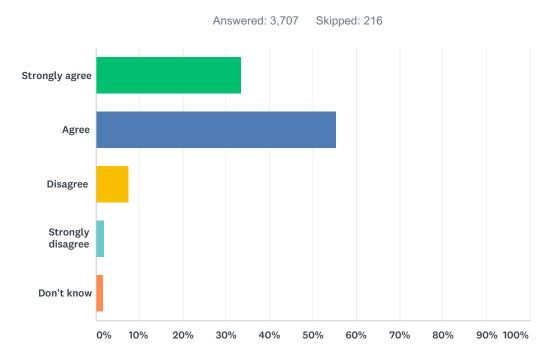
ANSWER CHOICES	RESPONSES	
Strongly agree	36.90%	1,369
Agree	53.77%	1,995
Disagree	4.82%	179
Strongly disagree	1.56%	58
Don't know	2.94%	109
TOTAL		3,710

### Q5 My child is demonstrating growth in literacy.



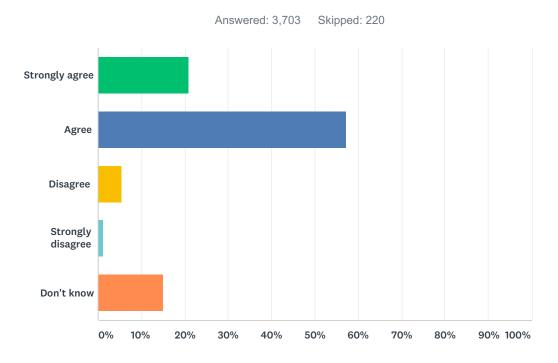
ANSWER CHOICES	RESPONSES	
Strongly agree	35.18%	1,302
Agree	53.07%	1,964
Disagree	8.08%	299
Strongly disagree	1.62%	60
Don't know	2.05%	76
TOTAL		3,701

### Q6 My child is demonstrating growth in numeracy.



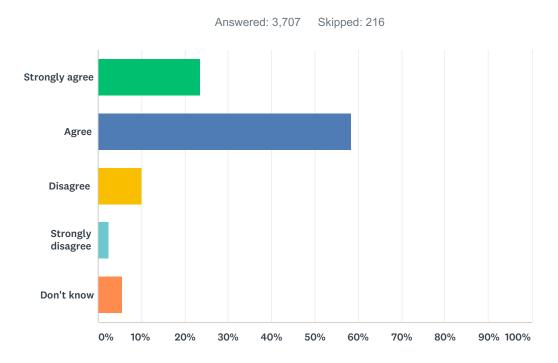
ANSWER CHOICES	RESPONSES	
Strongly agree	33.42%	1,239
Agree	55.41%	2,054
Disagree	7.63%	283
Strongly disagree	1.86%	69
Don't know	1.67%	62
TOTAL		3,707

# Q7 My child has an understanding of First Nations, Métis and Inuit culture and history.



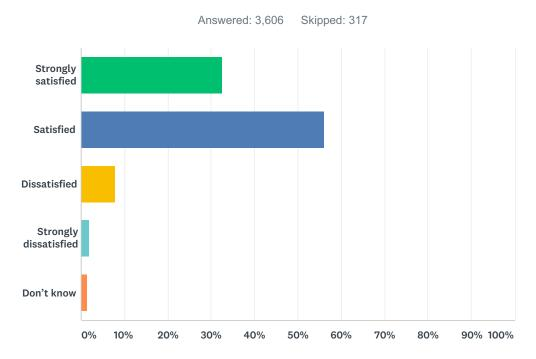
ANSWER CHOICES	RESPONSES	
Strongly agree	20.96%	776
Agree	57.25%	2,120
Disagree	5.51%	204
Strongly disagree	1.30%	48
Don't know	14.99%	555
TOTAL		3,703

## Q8 My child is being taught knowledge, skills and attitudes necessary to be successful in life.



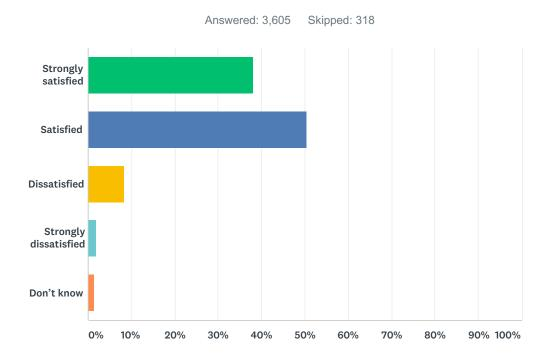
ANSWER CHOICES	RESPONSES	
Strongly agree	23.55%	873
Agree	58.30%	2,161
Disagree	9.98%	370
Strongly disagree	2.48%	92
Don't know	5.69%	211
TOTAL		3,707

# Q9 How satisfied are you with the quality of education your child is receiving at his or her school?



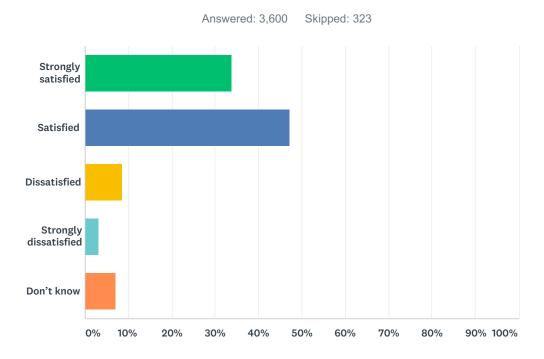
ANSWER CHOICES	RESPONSES	
Strongly satisfied	32.64%	1,177
Satisfied	55.99%	2,019
Dissatisfied	7.93%	286
Strongly dissatisfied	1.91%	69
Don't know	1.53%	55
TOTAL		3,606

## Q10 How satisfied are you with the quality of teaching at your child's school?



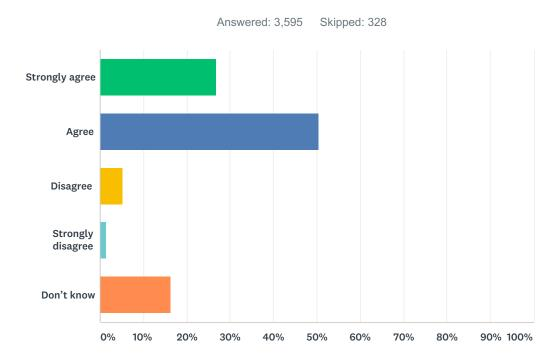
ANSWER CHOICES	RESPONSES	
Strongly satisfied	37.98%	1,369
Satisfied	50.37%	1,816
Dissatisfied	8.40%	303
Strongly dissatisfied	1.86%	67
Don't know	1.39%	50
TOTAL		3,605

### Q11 How satisfied are you with the leadership in your child's school?



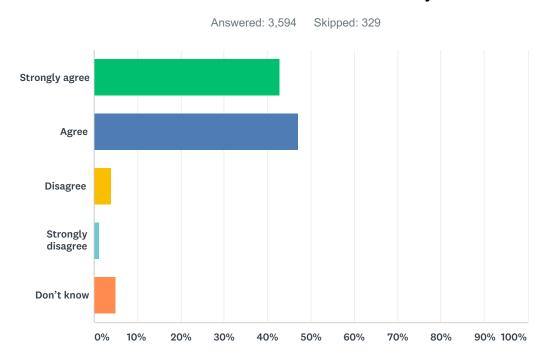
ANSWER CHOICES	RESPONSES	
Strongly satisfied	33.97%	1,223
Satisfied	47.19%	1,699
Dissatisfied	8.58%	309
Strongly dissatisfied	3.19%	115
Don't know	7.06%	254
TOTAL		3,600

## Q12 The rights and responsibilities of citizenship are reinforced in my child's school.



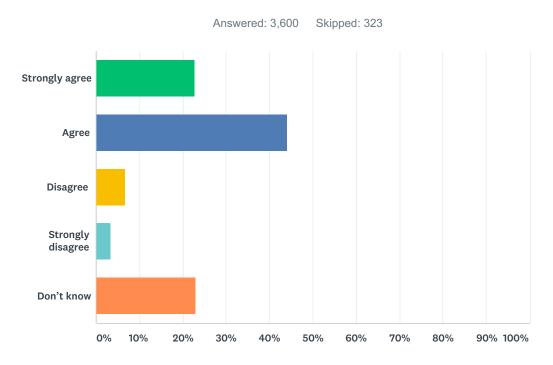
ANSWER CHOICES	RESPONSES	
Strongly agree	26.68%	959
Agree	50.38%	1,811
Disagree	5.29%	190
Strongly disagree	1.36%	49
Don't know	16.30%	586
TOTAL		3,595

### Q13 The school staff care about my child.



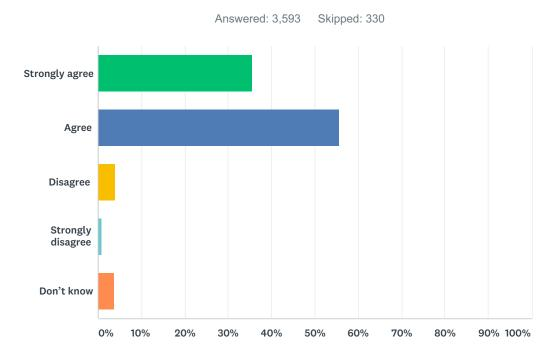
ANSWER CHOICES	RESPONSES	
Strongly agree	42.88%	1,541
Agree	46.97%	1,688
Disagree	4.01%	144
Strongly disagree	1.22%	44
Don't know	4.92%	177
TOTAL		3,594

## Q14 Discipline is handled in a fair and reasonable manner in my child's school.



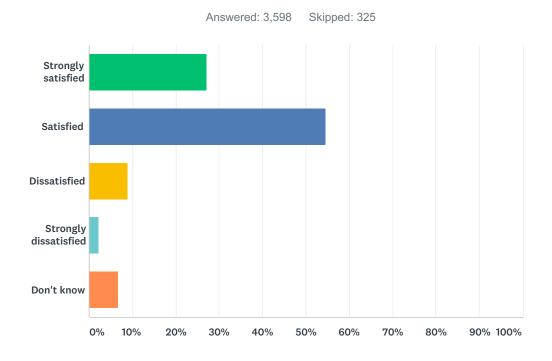
ANSWER CHOICES	RESPONSES	
Strongly agree	22.83%	822
Agree	44.08%	1,587
Disagree	6.69%	241
Strongly disagree	3.33%	120
Don't know	23.06%	830
TOTAL		3,600

### Q15 My child's school is safe.



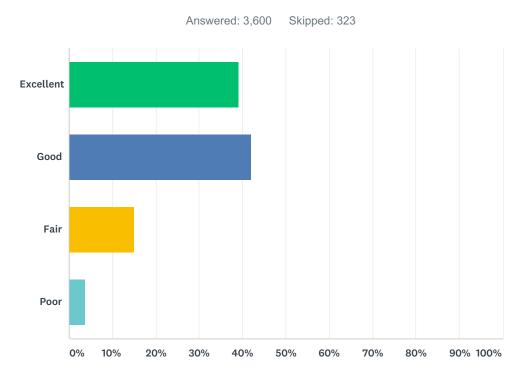
ANSWER CHOICES	RESPONSES	
Strongly agree	35.60%	1,279
Agree	55.61%	1,998
Disagree	4.06%	146
Strongly disagree	0.89%	32
Don't know	3.84%	138
TOTAL		3,593

# Q16 How satisfied are you with the resources available to support your child's learning?



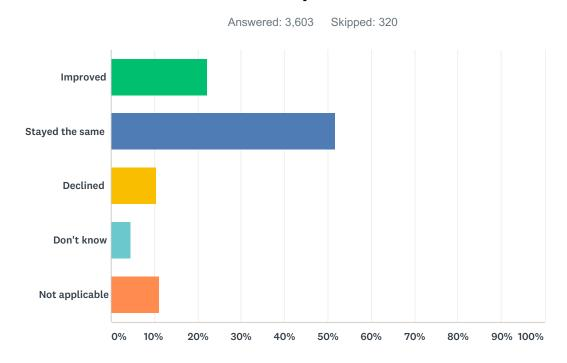
ANSWER CHOICES	RESPONSES	
Strongly satisfied	27.29%	982
Satisfied	54.53%	1,962
Dissatisfied	9.09%	327
Strongly dissatisfied	2.36%	85
Don't know	6.73%	242
TOTAL		3,598

### Q17 How would you rate the physical condition of your child's school?



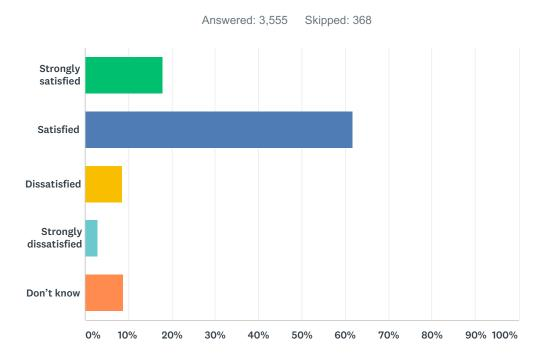
ANSWER CHOICES	RESPONSES	
Excellent	39.03%	1,405
Good	42.11%	1,516
Fair	15.08%	543
Poor	3.78%	136
TOTAL		3,600

# Q18 In your opinion, has the quality of education your child has experienced at school improved, stayed the same or declined in the past three years?



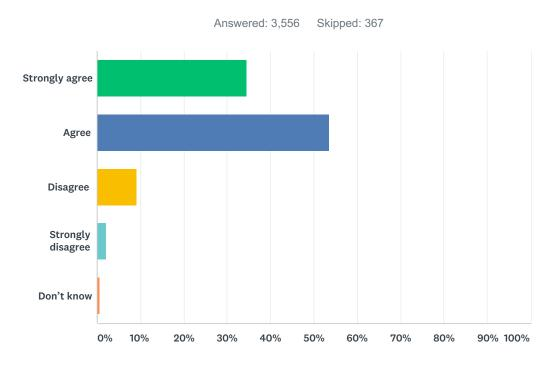
ANSWER CHOICES	RESPONSES	
Improved	22.20%	800
Stayed the same	51.65%	1,861
Declined	10.46%	377
Don't know	4.64%	167
Not applicable	11.05%	398
TOTAL		3,603

# Q19 How satisfied are you with the opportunity to be involved in decisions at your child's school?



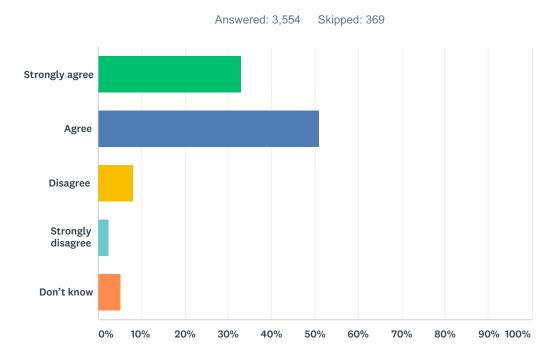
ANSWER CHOICES	RESPONSES	
Strongly satisfied	18.03%	641
Satisfied	61.74%	2,195
Dissatisfied	8.61%	306
Strongly dissatisfied	2.90%	103
Don't know	8.72%	310
TOTAL		3,555

## Q20 The school keeps me informed about my child's progress and achievement.



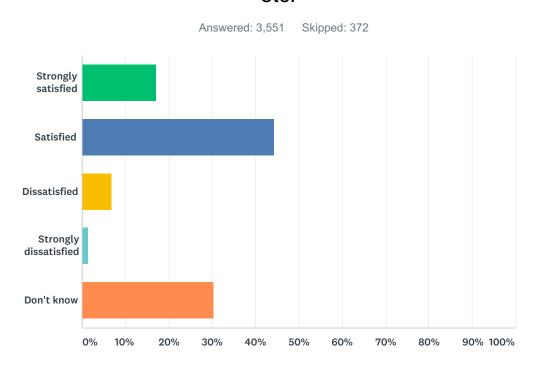
ANSWER CHOICES	RESPONSES	
Strongly agree	34.51%	1,227
Agree	53.52%	1,903
Disagree	9.20%	327
Strongly disagree	2.08%	74
Don't know	0.70%	25
TOTAL		3,556

### Q21 There is open and honest communication within my child's school.



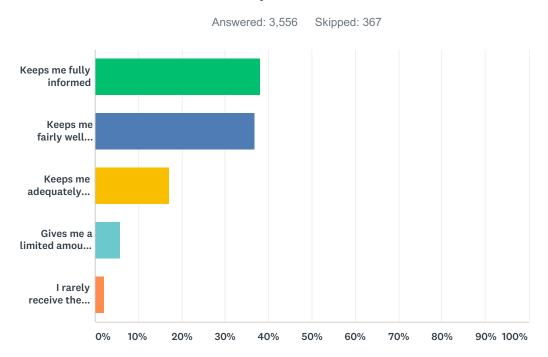
ANSWER CHOICES	RESPONSES	
Strongly agree	33.01%	1,173
Agree	51.01%	1,813
Disagree	8.10%	288
Strongly disagree	2.59%	92
Don't know	5.29%	188
TOTAL		3,554

Q22 How satisfied are you with the community partnerships that may be established at your school? For example: Saffron, KEYS program, Green Certificate, lunch programs, after-school programs, RAP, Tools for School, Scratch Day, Entrepreneurial Adventure, scholarships/grants, etc.



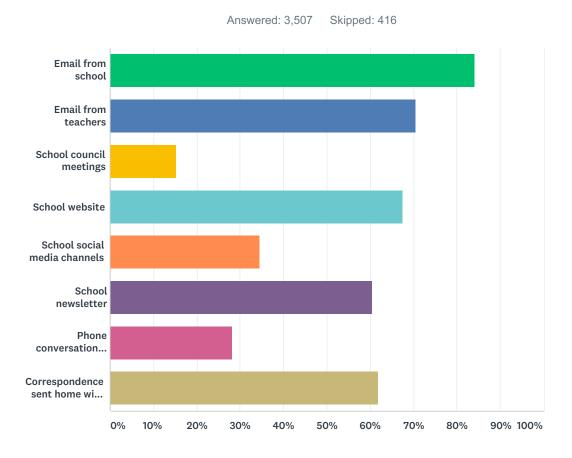
ANSWER CHOICES	RESPONSES	
Strongly satisfied	17.09%	607
Satisfied	44.33%	1,574
Dissatisfied	6.81%	242
Strongly dissatisfied	1.52%	54
Don't know	30.25%	1,074
TOTAL		3,551

Q23 Elk Island Public Schools appreciates the opportunity to stay connected with parents about news, activities, programs and other matters of importance. What is your impression of the communication you receive from your child's school?



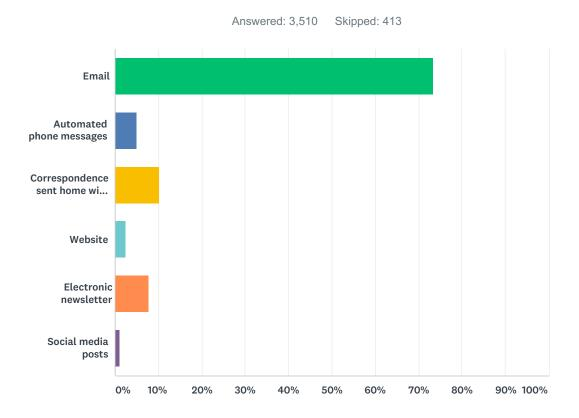
ANSWER CHOICES	RESPONSES	
Keeps me fully informed	38.08%	1,354
Keeps me fairly well informed	36.75%	1,307
Keeps me adequately informed	17.15%	610
Gives me a limited amount of information	5.91%	210
I rarely receive the information I need	2.11%	75
TOTAL		3,556

# Q24 Do you regularly make use of the following to keep up to date on school activities, programs, etc.? Check all that apply.



ANSWER CHOICES	RESPONSES	
Email from school	84.06%	2,948
Email from teachers	70.46%	2,471
School council meetings	15.26%	535
School website	67.66%	2,373
School social media channels	34.45%	1,208
School newsletter	60.45%	2,120
Phone conversations with the school or teachers	28.29%	992
Correspondence sent home with your child	61.93%	2,172
Total Respondents: 3,507		

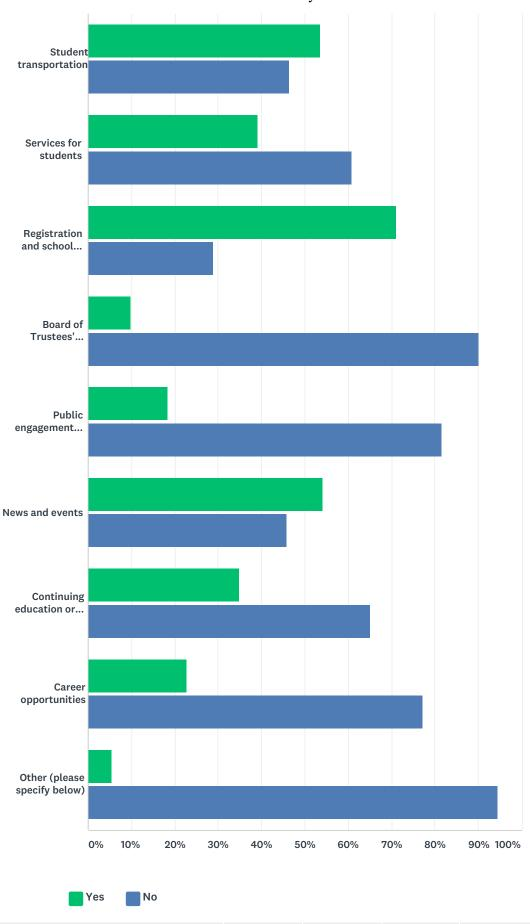
# Q25 What is your most preferred method of communication from the school and Division?



ANSWER CHOICES	RESPONSES	
Email	73.48%	2,579
Automated phone messages	4.96%	174
Correspondence sent home with your child	10.31%	362
Website	2.45%	86
Electronic newsletter	7.83%	275
Social media posts	0.97%	34
TOTAL		3,510

### Q26 Do you visit the Division website (www.eips.ca) for information on:

Answered: 3,511 Skipped: 412



**WEIGHTED AVERAGE** 

NO

YES

Student transportation	53.52%	46.48%		
	1,862	1,617	3,479	1.54
Services for students	39.14%	60.86%		
	1,331	2,070	3,401	1.39
Registration and school boundaries	71.04%	28.96%		
	2,456	1,001	3,457	1.71
Board of Trustees' meetings	9.78%	90.22%		
	329	3,034	3,363	1.10
Public engagement initiatives	18.32%	81.68%		
	617	2,750	3,367	1.18
News and events	54.28%	45.72%		
	1,857	1,564	3,421	1.54
Continuing education or summer courses	34.84%	65.16%		
	1,183	2,213	3,396	1.35
Career opportunities	22.75%	77.25%		
	767	2,605	3,372	1.23
Other (please specify below)	5.35%	94.65%		
	127	2,247	2,374	1.05

#	OTHER:	DATE
1	Events, school calendar	3/29/2019 11:33 PM
2	The German program information at Mills Haven	3/28/2019 9:58 AM
3		3/28/2019 9:16 AM
4		3/28/2019 8:52 AM
5	EIPS calendar	3/26/2019 11:21 AM
6		3/25/2019 11:47 AM
7	calendar	3/24/2019 8:25 PM
8	Sport schedules/school events	3/24/2019 3:55 PM
9	School calendar	3/23/2019 7:49 AM
10	Yearly calendar	3/22/2019 7:54 PM
11	Schiom calendar	3/22/2019 3:58 PM
12	My wife does	3/22/2019 10:48 AM
13	Calendars	3/22/2019 10:09 AM
14	Calendar	3/22/2019 8:54 AM
15	Calendar	3/22/2019 8:21 AM
16	Calendar	3/22/2019 8:13 AM

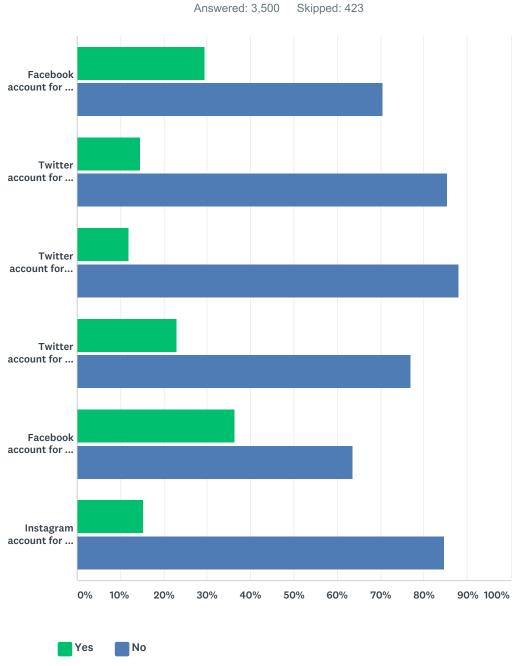
17		3/21/2019 9:50 PM
		l
		<u> </u>
8	cosc	3/21/2019 7:41 PM
9	Calendar.	3/21/2019 3:02 PM
0	lunch program	3/21/2019 9:27 AM
 1	PowerSchool link	3/20/2019 10:46 PM
2	EIPS yearly calender	3/20/2019 9:35 PM
3	Calendar, PowerSchool	3/20/2019 9:12 PM
4	To access PowerSchool and find teachers emails	3/20/2019 9:05 PM
.5	Calendar and link to parent portal	3/20/2019 8:57 PM
6	COSC agendas, minutes and resources	3/20/2019 8:40 PM
27	N/a	3/20/2019 7:31 PM
18	School calendar	3/20/2019 6:47 PM
.9	school calendar	3/20/2019 3:47 PM
0	School activities	3/20/2019 2:47 PM
1	Upcoming school year calendar	3/20/2019 2:12 PM
2	School calendars	3/20/2019 1:45 PM
3	lunches	3/20/2019 1:40 PM
34	RAP program	3/20/2019 1:27 PM
5	Monthly calendar	3/20/2019 12:35 PM
86	Fees	3/20/2019 12:21 PM
37		3/20/2019 10:26 AM
8	Division school calendar	3/20/2019 10:23 AM
9	School Calendar	3/20/2019 10:19 AM
.0	Calendar	3/20/2019 10:12 AM
.1	Division Calendar	3/20/2019 10:08 AM
-2	opportunities to be involved	3/20/2019 9:56 AM
13	Calendars	3/20/2019 9:53 AM
4	I only use school specific siteseips.ca should only be used forI don't even know. School specificsites are sufficient.	3/20/2019 9:44 AM

45	Calendar	3/20/2019 9:31 AM
46	calendar, exam schedules	3/20/2019 9:11 AM
47	Parent portal	3/20/2019 9:09 AM
48	I use the southpointe webpage	3/20/2019 9:08 AM
49	calendars	3/19/2019 9:36 AM
50	COSC	3/18/2019 6:53 PM
51	calendar	3/18/2019 10:38 AM
52	Division calendar for current & future school year(s)	3/18/2019 10:05 AM
53	Calendar	3/17/2019 2:19 PM
54	Policies, Regulations	3/17/2019 2:04 PM
55	Division calendar	3/15/2019 10:54 PM
56	School calendar	3/15/2019 9:36 PM
57	Policies and procedures	3/15/2019 2:47 PM
58	Policies and Procedures	3/15/2019 2:26 PM
59	The link to PowerSchool	3/15/2019 1:38 PM
60		3/15/2019 8:40 AM
61	Calendar	3/15/2019 7:06 AM
62	Power School and contacts	3/14/2019 11:30 PM
63	I have had no need to look at the division as the school itself keeps us up to date.	3/14/2019 8:01 PM
64	Calendar	3/14/2019 7:42 PM
65	Patent portal link	3/13/2019 10:01 PM
66	School Division Calendar	3/13/2019 5:42 PM
67	Calendars	3/13/2019 3:37 PM
68		3/13/2019 2:30 PM
69	school calendar	3/13/2019 12:53 PM
70	division calendar	3/13/2019 9:50 AM
71		3/13/2019 8:15 AM
72	Calendar	3/12/2019 10:20 PM
73	To look at the school calendar for holidays and the confusing kindergarten schedule.	3/12/2019 9:14 PM
74	Policies	3/12/2019 9:13 PM
75	Calendar and policies	3/12/2019 8:48 PM
76	Calendar	3/12/2019 6:02 PM
77	Calendar	3/12/2019 2:58 PM
78	Calendar	3/12/2019 2:28 PM
79	School Calendar	3/12/2019 1:30 PM
80	School calendars	3/12/2019 12:01 PM
81	EIPS Calendars	3/12/2019 11:53 AM

83	Schedule	3/12/2019 10:33 AM
4		3/12/2019 9:22 AM
5	calendar/parent portal	3/12/2019 8:29 AM
6	Updates on Davidson Creek school construction	3/12/2019 8:23 AM
7		3/12/2019 8:06 AM
8	division calendar	3/12/2019 8:05 AM
9	None	3/12/2019 7:53 AM
0	Schedule times & grad information	3/12/2019 6:40 AM
1		3/12/2019 6:38 AM
2	School Caendar	3/12/2019 5:18 AM
3		3/11/2019 11:39 PM
1	Policies, calendar, assessment standards and procedures	3/11/2019 11:04 PM
5	Calender	3/11/2019 10:50 PM
6	Student Abscences	3/11/2019 10:44 PM
7	school calendars	3/11/2019 9:19 PM
8	School Calendar	3/11/2019 9:02 PM
9	Calendar	3/11/2019 8:50 PM
00		3/11/2019 8:32 PM
01	Calendar	3/11/2019 7:52 PM
02	Division calendar	3/11/2019 7:40 PM
03	Report cards and attendence	3/11/2019 7:31 PM
04	to see the promotion of language programs	3/11/2019 7:12 PM
05	What's happening at all schools.	3/11/2019 6:58 PM
06	Bell Schedule	3/11/2019 6:33 PM
)7	Fees	3/11/2019 6:22 PM
08	Timetable	3/11/2019 5:15 PM
09	Division calendar	3/11/2019 4:16 PM
10	Calendar	3/11/2019 4:15 PM
11	Calendars for events and special dates.	3/11/2019 3:23 PM
12	school calendar	3/11/2019 3:09 PM
13	Calendar	3/11/2019 2:41 PM
14		3/11/2019 2:39 PM
15	Policies and procedures	3/11/2019 2:36 PM
16	COSC	3/11/2019 2:35 PM
17	School year schedule	3/11/2019 2:25 PM
18	Calendar	3/11/2019 2:25 PM
19	COSC	3/11/2019 2:24 PM
20	Athletics	3/11/2019 2:21 PM
21	Calendar	3/11/2019 2:14 PM

122		3/11/2019 2:07 PM
123	to get to the parent portal	3/11/2019 2:06 PM
124		3/11/2019 1:59 PM
125	Calendar	3/11/2019 1:51 PM
126	Athletics	3/11/2019 1:48 PM
127	Guidelines and documents	3/11/2019 1:48 PM
128	Early dismissals and PD days mostly	3/11/2019 1:43 PM
129	Calendar	3/11/2019 1:40 PM
130	Calendar	3/11/2019 1:38 PM
131	calendar	3/11/2019 1:37 PM
132	School Calendar is probably the best tool I use to keep up to date and more importantly for future events.	3/11/2019 1:36 PM
133	Calendar	3/11/2019 1:35 PM

# Q27 The Division and schools often share news and information on social media. Do you follow:



	YES	NO	TOTAL	WEIGHTED AVERAGE
Facebook account for the Division (Facebook.com/ElkIslandPublicSchools)	29.57%	70.43%		
	1,017	2,422	3,439	1.30
Twitter account for the Division (@eips)	14.70%	85.30%		
	501	2,907	3,408	1.15
Twitter account for EIPS Student Transportation (@eipsST)	12.02%	87.98%		
	408	2,986	3,394	1.12
Twitter account for my child's school	23.04%	76.96%		
·	786	2,626	3,412	1.23

Facebook account for my child's school, if applicable	36.50% 1,244	63.50% 2,164	3,408	1.37
Instagram account for my child's school, if applicable	15.19%	84.81%		
	510	2,847	3,357	1.15