## EIPS Student Transportation



Little Elk Island Adventure August 2022

## EIPS Student Transportation Office

- Elk Island Public Schools Transportation office is located at EIPS Central Office on Wye Road in Sherwood Park.
- Our office is open from 7 am to 5 pm.
- 9300 students on 163 buses, contracted.
- Kindergarten students start riding the bus the second week of school. Our policy is that a parent/guardian should meet kindergarten students at the bus stop.









# To ensure the safety of all students, EIPS buses are equipped with:

- O GPS
- 2-way Radio
- Bus Pass Scanner (HID)
- Video Monitoring Equipment
- Child Check Mate System



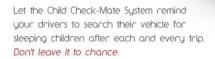






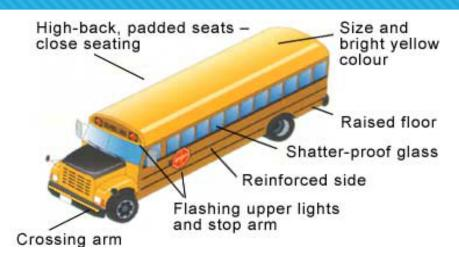
this button can provide peace of mind reduce stress save a child's life

improve job security be installed in 20 minutes



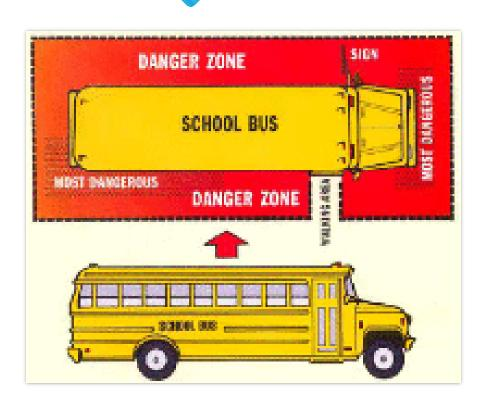


## School Bus Design



- School buses are some of the safest vehicles on the road. They
  are specifically designed to maximize safety for children in the
  event of an accident or when boarding.
- School bus drivers are required to complete a daily trip inspection of the bus (under the hood, inside, walk-around).
- School Buses must go through a Commercial Vehicle Inspection (CVIP) by a licensed mechanic every 6 months.

#### School Bus Danger Zone



- •Never pick up an item dropped near or under the bus. Tell the driver and follow their instructions.
- •Never go behind the bus.
- •Walk, never run away from the bus.
- •Take **5** giant steps away from the bus to get out of the danger zone.

#### **Bus Operators/Safety Monitors**

Each bus operator must have the following in order to drive for EIPS:


- Class 2 Operator's License
- MELT 2S / S-Endorsement Course
- Criminal Record Check (yearly)
- Child Welfare Check (yearly)
- Vulnerable Sector Check (yearly)
- Driver's Abstract (semi-annually)
- First Aid

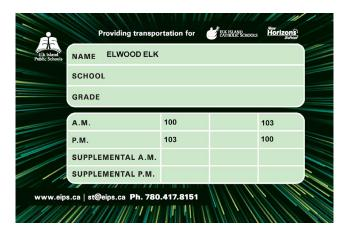
#### **Bus Pass**



Your child's Bus Pass must accompany them when riding an EIPS bus and needs to be and scanned when getting on and off the bus.

Direct bus vs transfer bus is listed by the bus numbers on the back of the bus pass.

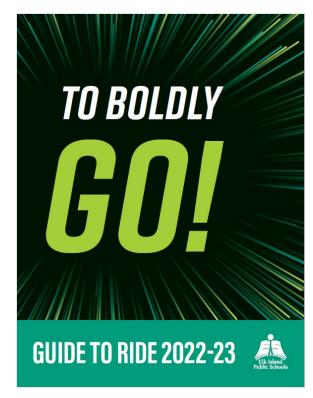




#### Guide to Ride

This postcard sent in the bus pass package contains a link and a QR code to access the Guide to Ride section of our website.

This is where you will go to learn how to view your child's schedule, read the code of conduct, and more!





#### ABOUT RIDING THE SCHOOL BUS!

- About your bus pass
- · Accessing your bus schedule
- Ride 360 and Bus Status apps
- Transfer site information
- · Code of conduct
- First-time riders

eips.ca/transportation/guide-to-ride

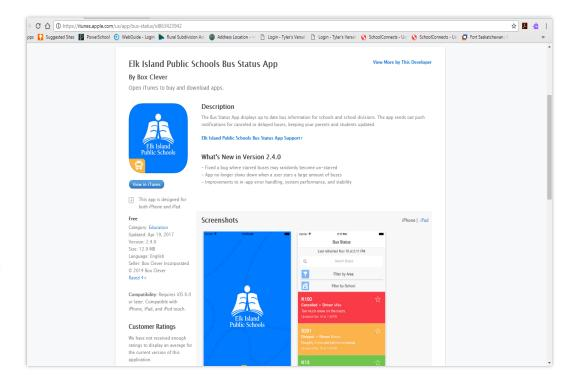
Also providing transportation for LIK ISLAND CATHOLIC SCHOOLS





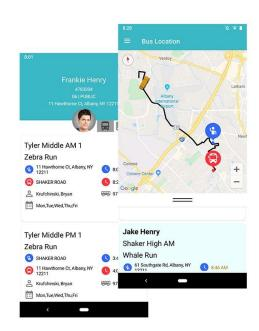
## Bus Status App

- Bus Status App can be downloaded to a mobile device
- Marking buses as favourites within the app allows for push notifications to be sent when a bus is delayed or cancelled

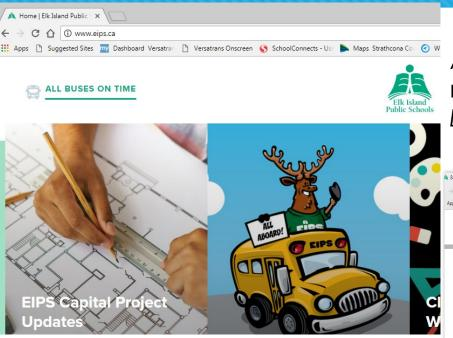


## Ride360 App

Parents and students can access their bus stop location, route, and pick up time on the Traversa Ride 360™ mobile app. The app uses GPS geolocation to show bus arrivals each day and student scans.

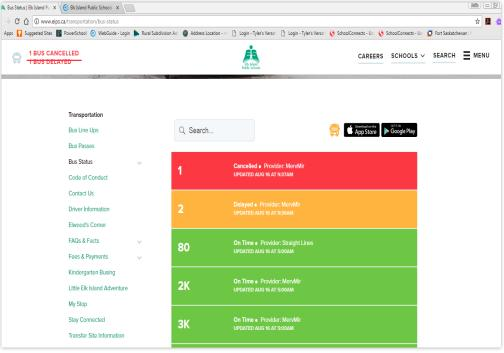


#### Delayed/Cancelled Buses



For more information click on the text. You will be directed to a page which lists which buses are On Time, Delayed, or Cancelled.

A notification on the status of EIPS buses may be found on the top left corner of the EIPS webpage at eips.ca.



# Visit our Website! eips.ca/transportation

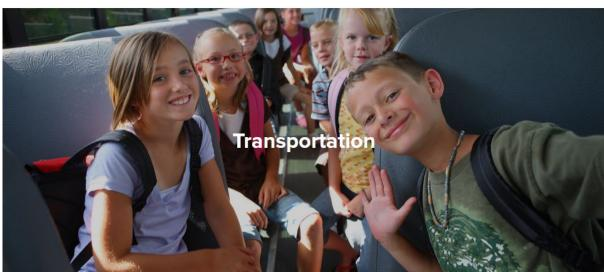




SCHOOLS

SEARCH

MENU



#### Transportation

Bus Line Ups

**Bus Passes** 

**Bus Status** 

Code of Conduct

#### **Busing and Transportation**

Welcome to the Elk Island Public Schools (EIPS)
Transportation department. It is EIPS' policy to
transport eligible, Kindergarten (ECS) to Grade 12
students who require transportation to and from the

#### **Quick Links**

Parents and Students Little Elk Island Adventure

#### Tips for Parents



- Review the EIPS Code of Conduct, Danger zone and the Safety tips with your child and make sure they always have their Bus Pass with them.
- Students should be at the bus stop 3 minutes before the bus is scheduled to arrive.
- Ensure that your child has a bathroom break before they get on the bus. This is very important for students who access the transfer site.
- Pickups at transfer sites check in with safety monitors.
- Small toys can be lost, and young children may have difficulty with sharing.
- Students should know their First and Last name as well as the name of their School.
- Program is taught in all Kindergarten classrooms in the fall.

# Let's go for a ride on the bus!



Little Elk Island Adventure August 2022