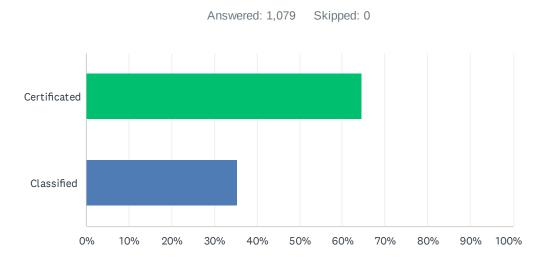
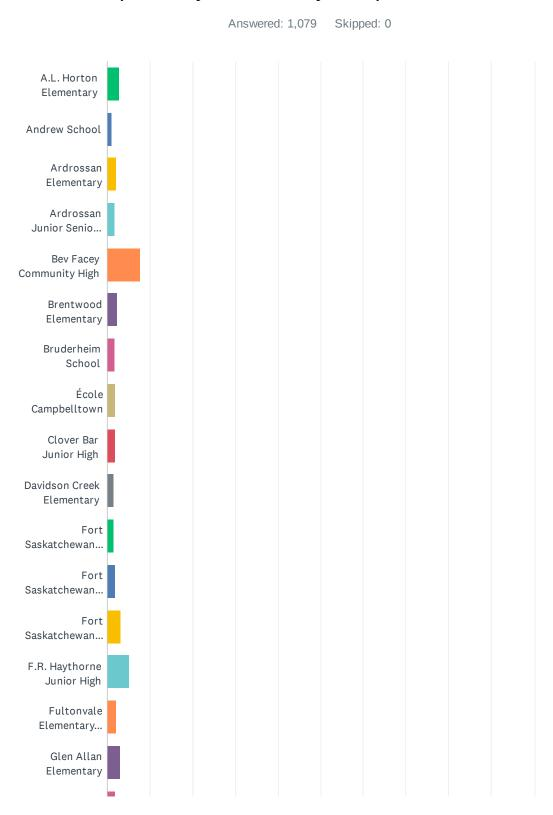
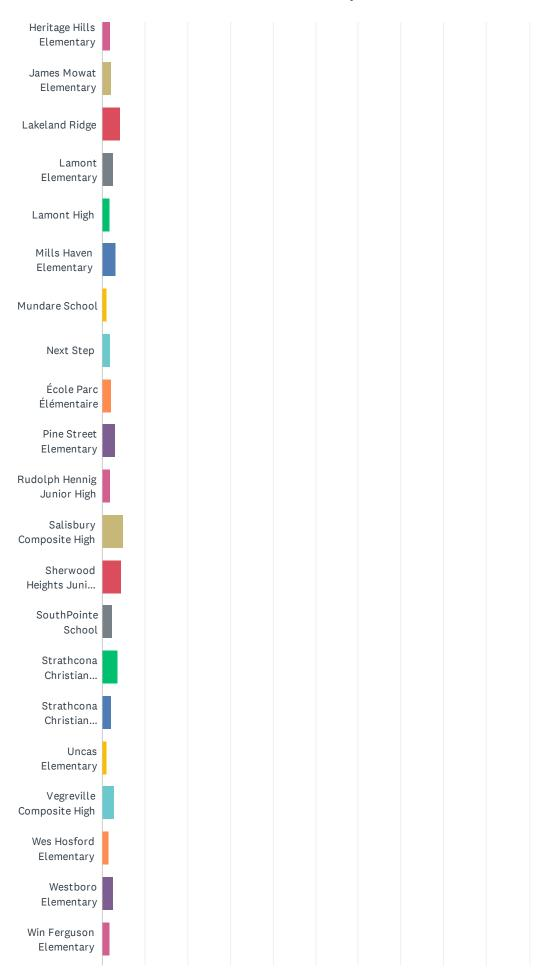
Q1 Your responses are completely confidential but to assist in the analysis of the information, certain demographic information is required. Please identify your employee group:



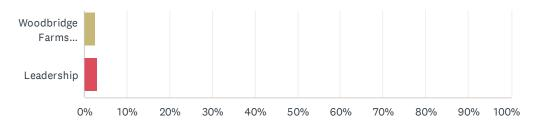
ANSWER CHOICES	RESPONSES	
Certificated	64.50%	696
Classified	35.50%	383
TOTAL		1,079

Q2 Please identify your site:For principals: Scroll to the bottom of the answer options and select "Leadership" rather than your school site. As you answer Part B of the survey relative to staff engagement, reflect on your experiences as a member of the Leadership Team rather than your supervisory role within your specific school.





2022-23 EIPS Annual Feedback Survey: School-based Staff



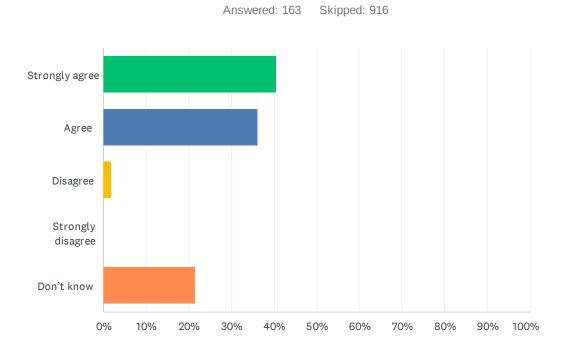
2022-23 EIPS Annual Feedback Survey: School-based Staff

ANSWER CHOICES	RESPONSES	
A.L. Horton Elementary	2.69%	29
Andrew School	1.02%	11
Ardrossan Elementary	2.04%	22
Ardrossan Junior Senior High	1.76%	19
Bev Facey Community High	7.69%	83
Brentwood Elementary	2.41%	26
Bruderheim School	1.76%	19
École Campbelltown	1.95%	21
Clover Bar Junior High	1.85%	20
Davidson Creek Elementary	1.48%	16
Fort Saskatchewan Christian	1.58%	17
Fort Saskatchewan Elementary	1.95%	21
Fort Saskatchewan High	3.15%	34
F.R. Haythorne Junior High	5.10%	55
Fultonvale Elementary Junior High	2.04%	22
Glen Allan Elementary	3.06%	33
Heritage Hills Elementary	1.95%	21
James Mowat Elementary	2.22%	24
Lakeland Ridge	4.26%	46
Lamont Elementary	2.59%	28
Lamont High	1.76%	19
Mills Haven Elementary	3.24%	35
Mundare School	1.02%	11
Next Step	1.95%	21
École Parc Élémentaire	2.22%	24
Pine Street Elementary	2.97%	32
Rudolph Hennig Junior High	1.95%	21
Salisbury Composite High	4.82%	52
Sherwood Heights Junior High	4.54%	49
SouthPointe School	2.32%	25
Strathcona Christian Academy Elementary	3.61%	39
Strathcona Christian Academy Secondary	2.04%	22

2022-23 EIPS Annual Feedback Survey: School-based Staff

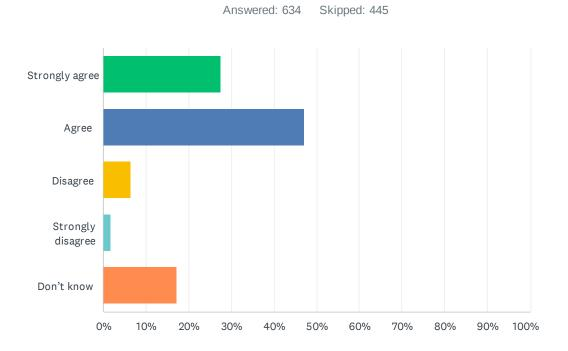
Uncas Elementary Vegreville Composite High	1.02% -2.78%	11 30
Wes Hosford Elementary	1.39%	15
Westboro Elementary	2.59%	28
Win Ferguson Elementary	1.67%	18
Woodbridge Farms Elementary	2.59%	28
Leadership	2.97%	32
TOTAL		1,079

Q3 As a result of being in the Play and Learn at School (PALS) program in the Division, children are demonstrating growth in their development.



ANSWER CHOICES	RESPONSES	
Strongly agree	40.49%	66
Agree	36.20%	59
Disagree	1.84%	3
Strongly disagree	0.00%	0
Don't know	21.47%	35
TOTAL		163

Q4 As a result of the kindergarten programming in the Division, children are becoming ready to enter Grade 1.



ANSWER CHOICES	RESPONSES	
Strongly agree	27.44%	174
Agree	47.16%	299
Disagree	6.31%	40
Strongly disagree	1.74%	11
Don't know	17.35%	110
TOTAL		634

Q5 At my school, students' individual needs are met.



40%

50%

60%

70%

80%

90%

100%

0%

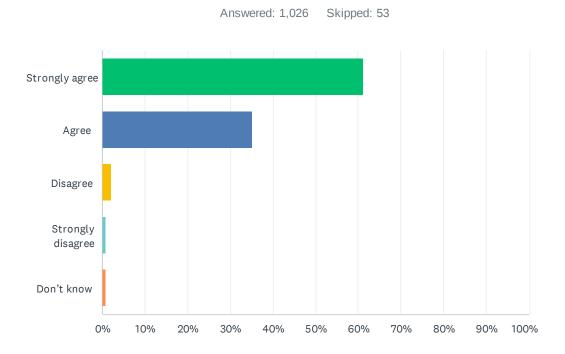
10%

20%

30%

ANSWER CHOICES	RESPONSES	
Strongly agree	31.87%	327
Agree	56.24%	577
Disagree	8.48%	87
Strongly disagree	1.85%	19
Don't know	1.56%	16
TOTAL		1,026

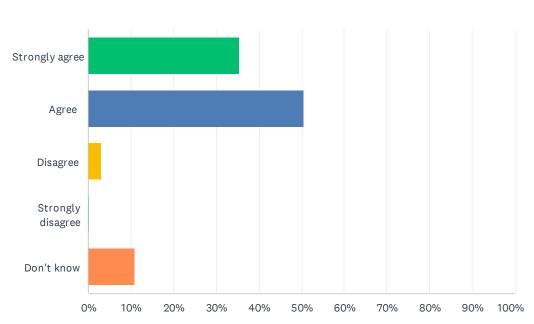
Q6 At my school, students are encouraged to do their best.



ANSWER CHOICES	RESPONSES	
Strongly agree	61.21%	628
Agree	35.19%	361
Disagree	2.05%	21
Strongly disagree	0.78%	8
Don't know	0.78%	8
TOTAL		1,026

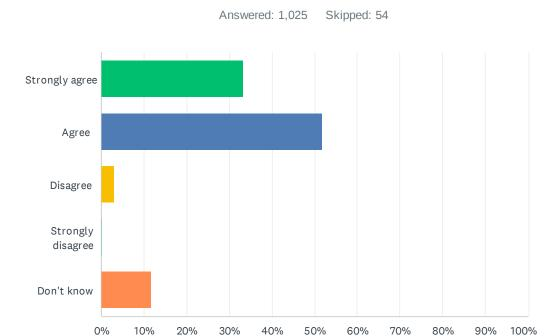
Q7 At my school, students are demonstrating growth in literacy.





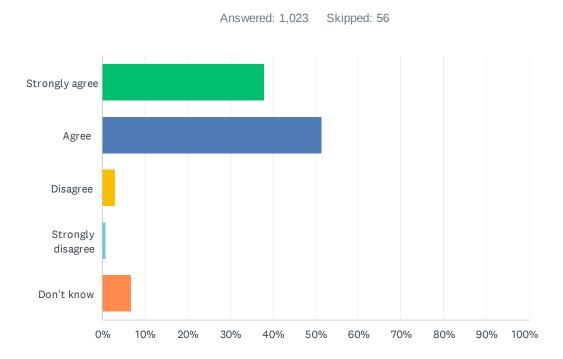
ANSWER CHOICES	RESPONSES	
Strongly agree	35.48%	363
Agree	50.54%	517
Disagree	2.93%	30
Strongly disagree	0.20%	2
Don't know	10.85%	111
TOTAL		1,023

Q8 At my school, students are demonstrating growth in numeracy.



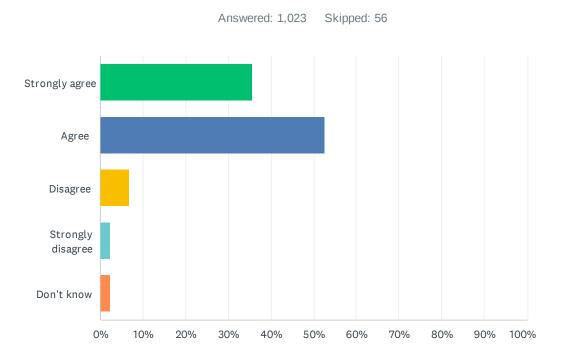
ANSWER CHOICES	RESPONSES	
Strongly agree	33.37%	342
Agree	51.71%	530
Disagree	3.02%	31
Strongly disagree	0.20%	2
Don't know	11.71%	120
TOTAL		1,025

Q9 At my school, students are demonstrating an understanding of First Nations, Métis and Inuit culture and history.



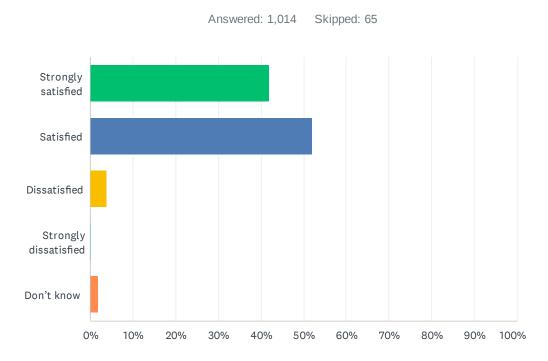
ANSWER CHOICES	RESPONSES	
Strongly agree	37.93%	388
Agree	51.42%	526
Disagree	3.03%	31
Strongly disagree	0.78%	8
Don't know	6.84%	70
TOTAL		1,023

Q10 At my school, students are learning the knowledge, skills and attitudes necessary to be successful in life.



ANSWER CHOICES	RESPONSES	
Strongly agree	35.68%	365
Agree	52.59%	538
Disagree	6.84%	70
Strongly disagree	2.44%	25
Don't know	2.44%	25
TOTAL		1,023

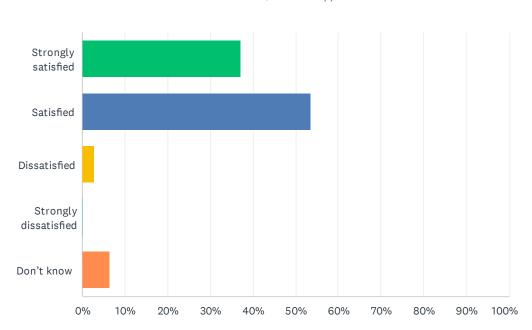
Q11 How satisfied are you with the quality of education students are receiving at your school?



ANSWER CHOICES	RESPONSES	
Strongly satisfied	42.01%	426
Satisfied	51.97%	527
Dissatisfied	3.75%	38
Strongly dissatisfied	0.30%	3
Don't know	1.97%	20
TOTAL		1,014

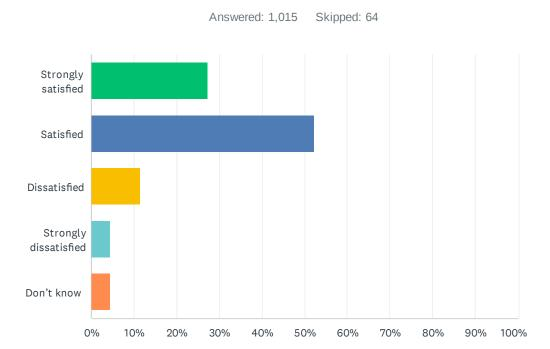
Q12 How satisfied are you with the quality of teaching in the Division?





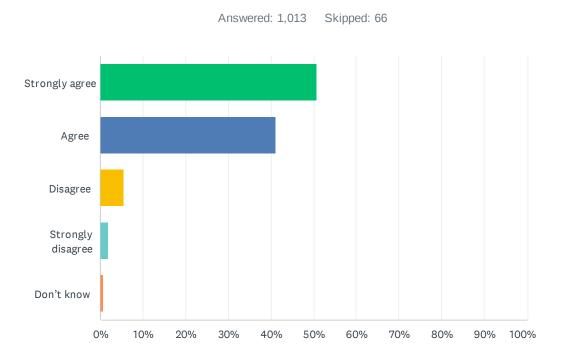
ANSWER CHOICES	RESPONSES	
Strongly satisfied	37.15%	376
Satisfied	53.46%	541
Dissatisfied	2.87%	29
Strongly dissatisfied	0.20%	2
Don't know	6.32%	64
TOTAL		1,012

Q13 How satisfied are you with the leadership in the Division?



ANSWER CHOICES	RESPONSES
Strongly satisfied	27.29% 277
Satisfied	52.32% 531
Dissatisfied	11.43% 116
Strongly dissatisfied	4.53% 46
Don't know	4.43% 45
TOTAL	1,015

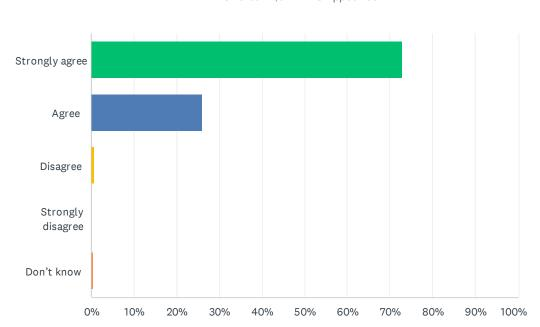
Q14 At my school, students are encouraged to be responsible, respectful and engaged citizens.



ANSWER CHOICES	RESPONSES	
Strongly agree	50.64%	513
Agree	41.16%	417
Disagree	5.63%	57
Strongly disagree	1.88%	19
Don't know	0.69%	7
TOTAL		1,013

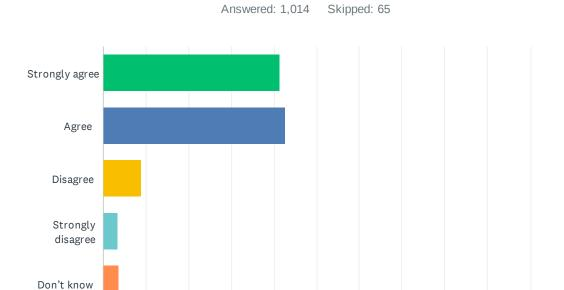
Q15 School staff care about students.





ANSWER CHOICES	RESPONSES	
Strongly agree	72.90%	737
Agree	25.91%	262
Disagree	0.69%	7
Strongly disagree	0.10%	1
Don't know	0.40%	4
TOTAL		1,011

Q16 My school handles discipline fairly and reasonably.



40%

50%

60%

70%

80%

90%

100%

0%

10%

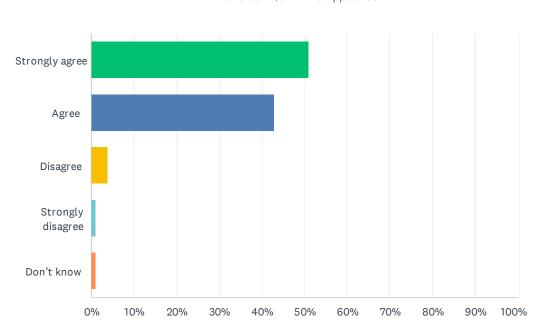
20%

30%

ANSWER CHOICES	RESPONSES
Strongly agree	41.32% 419
Agree	42.60% 432
Disagree	8.97% 91
Strongly disagree	3.45% 35
Don't know	3.65% 37
TOTAL	1,014

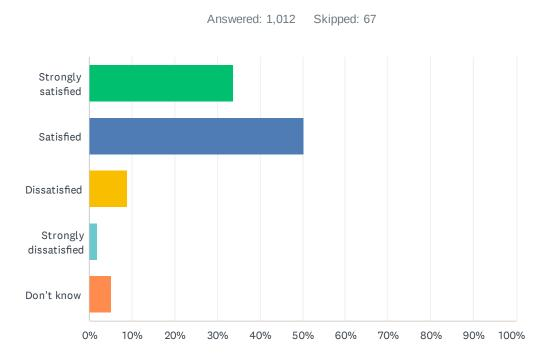
Q17 My school is safe.

Answered: 1,011 Skipped: 68



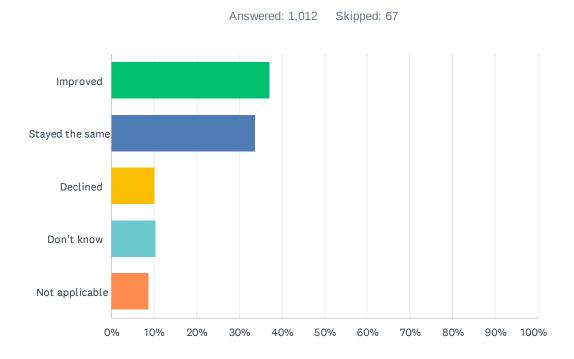
ANSWER CHOICES	RESPONSES	
Strongly agree	51.04%	516
Agree	42.93%	434
Disagree	3.86%	39
Strongly disagree	1.09%	11
Don't know	1.09%	11
TOTAL		1,011

Q18 How satisfied are you with the resources available to support teaching and learning at your school?



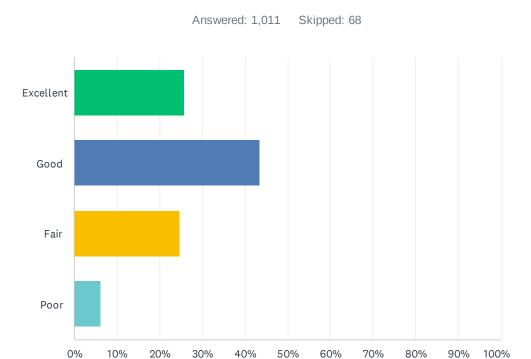
ANSWER CHOICES	RESPONSES	
Strongly satisfied	33.70%	341
Satisfied	50.30%	509
Dissatisfied	8.89%	90
Strongly dissatisfied	1.98%	20
Don't know	5.14%	52
TOTAL		1,012

Q19 In your opinion, has the quality of education at your school improved, stayed the same or declined in the past three years?



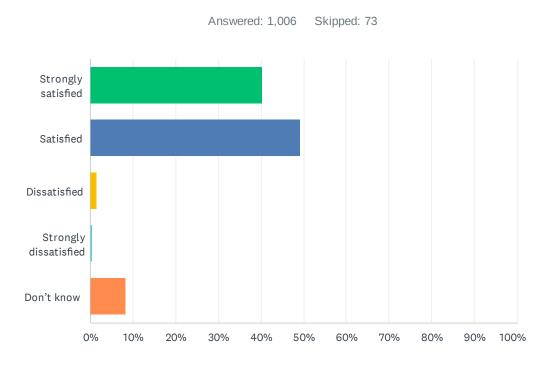
ANSWER CHOICES	RESPONSES	
Improved	37.15% 37	76
Stayed the same	33.60% 34	10
Declined	10.18%)3
Don't know	10.38%)5
Not applicable	8.70%	38
TOTAL	1,01	L2

Q20 How do you rate the physical condition of your school?



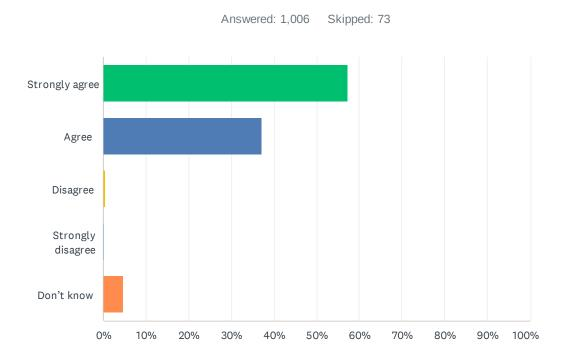
ANSWER CHOICES	RESPONSES	
Excellent	25.72%	260
Good	43.42%	439
Fair	24.73%	250
Poor	6.13%	62
TOTAL		1,011

Q21 How satisfied are you with the opportunities provided to parents and caregivers to be involved in their child's education?Refer to the EIPS Parent Engagement overview for examples of parent involvement and engagement opportunities that help support student success.



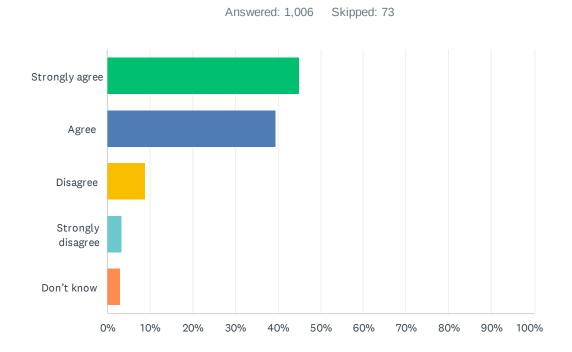
ANSWER CHOICES	RESPONSES	
Strongly satisfied	40.36%	406
Satisfied	49.30%	496
Dissatisfied	1.49%	15
Strongly dissatisfied	0.50%	5
Don't know	8.35%	84
TOTAL		1,006

Q22 The school keeps families informed about their child's progress and achievement.



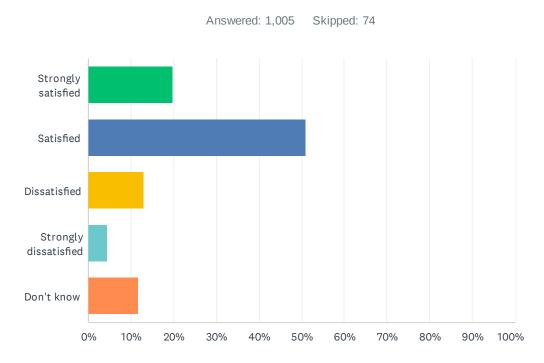
ANSWER CHOICES	RESPONSES	
Strongly agree	57.46%	578
Agree	37.08%	373
Disagree	0.50%	5
Strongly disagree	0.20%	2
Don't know	4.77%	48
TOTAL		1,006

Q23 There is open and honest communication within my school.



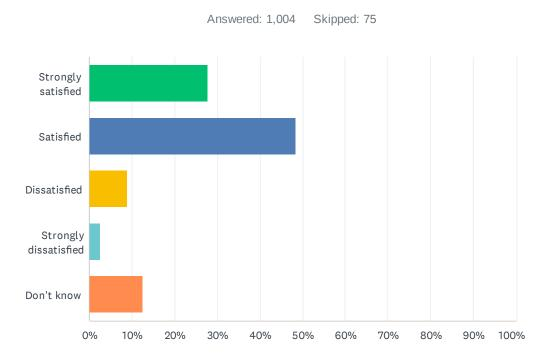
ANSWER CHOICES	RESPONSES	
Strongly agree	45.03% 45	53
Agree	39.36%	96
Disagree	9.05%	91
Strongly disagree	3.48%	35
Don't know	3.08%	31
TOTAL	1,00	06

Q24 How satisfied are you with the Division's commitment to engaging stakeholders—including staff—about matters that affect decision-making and public education?



ANSWER CHOICES	RESPONSES	
Strongly satisfied	19.90% 20	0
Satisfied	50.95% 51	2
Dissatisfied	13.03% 13	1
Strongly dissatisfied	4.38%	4
Don't know	11.74% 11	8
TOTAL	1,00	5

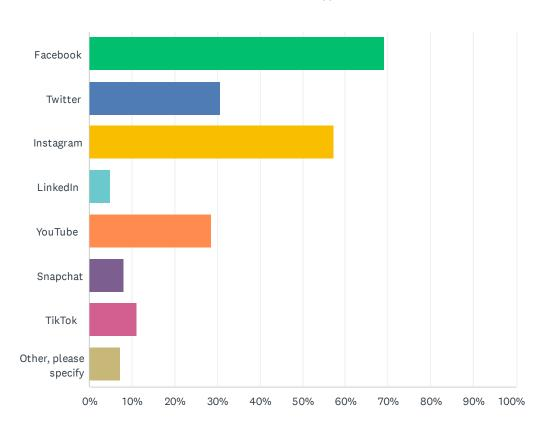
Q25 How satisfied are you with the Division's commitment to advocating for public education?



ANSWER CHOICES	RESPONSES	
Strongly satisfied	27.69%	278
Satisfied	48.31%	485
Dissatisfied	8.86%	89
Strongly dissatisfied	2.49%	25
Don't know	12.65%	127
TOTAL		1,004

Q26 The Division and schools often share news and information on social media. Which of the following platforms do you use? Check all that apply.





ANSWER CHOICES	RESPONSES	
Facebook	69.03%	593
Twitter	30.62%	263
Instagram	57.28%	492
LinkedIn	5.01%	43
YouTube	28.52%	245
Snapchat	8.15%	70
TikTok	11.18%	96
Other, please specify	7.22%	62
Total Respondents: 859		