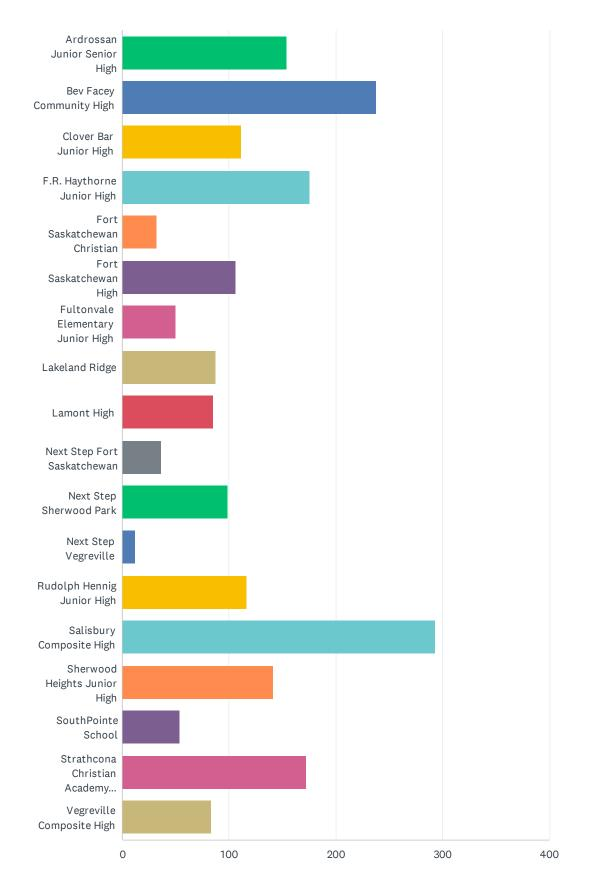
Q1 What school do you currently attend?

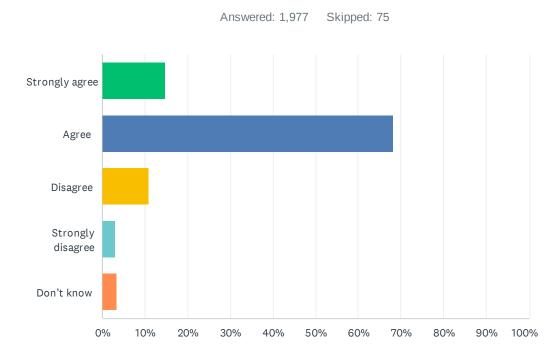
Answered: 2,052 Skipped: 0

2024-25 EIPS Annual Feedback Survey: For Students



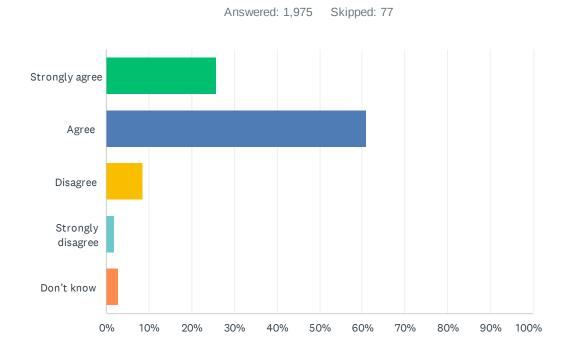
2024-25 EIPS Annual Feedback Survey: For Students

ANSWER CHOICES	RESPONSES	
Ardrossan Junior Senior High	7.50%	154
Bev Facey Community High	11.60%	238
Clover Bar Junior High	5.46%	112
F.R. Haythorne Junior High	8.58%	176
Fort Saskatchewan Christian	1.56%	32
Fort Saskatchewan High	5.21%	107
Fultonvale Elementary Junior High	2.44%	50
Lakeland Ridge	4.29%	88
Lamont High	4.14%	85
Next Step Fort Saskatchewan	1.80%	37
Next Step Sherwood Park	4.82%	99
Next Step Vegreville	0.58%	12
Rudolph Hennig Junior High	5.70%	117
Salisbury Composite High	14.28%	293
Sherwood Heights Junior High	6.92%	142
SouthPointe School	2.63%	54
Strathcona Christian Academy Secondary	8.38%	172
Vegreville Composite High	4.09%	84
TOTAL		2,052



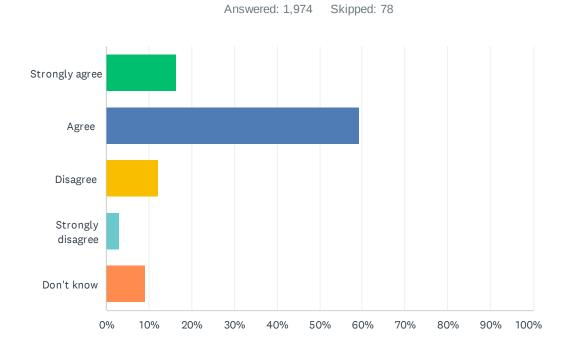
Q2 At school, my individual learning needs are met.

ANSWER CHOICES	RESPONSES	
Strongly agree	14.62%	289
Agree	68.29% 1,	,350
Disagree	10.77%	213
Strongly disagree	2.93%	58
Don't know	3.39%	67
TOTAL	1,	,977



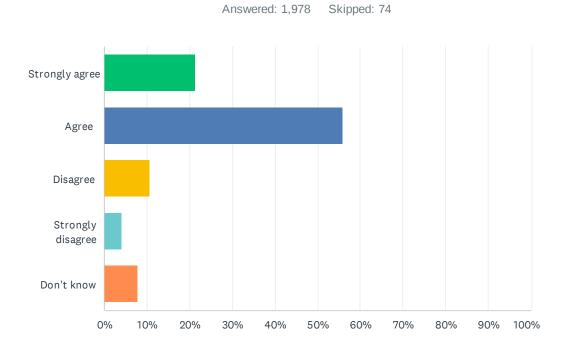
Q3 At school, I'm encouraged to do my best.

ANSWER CHOICES	RESPONSES	
Strongly agree	25.77%	509
Agree	61.01%	1,205
Disagree	8.61%	170
Strongly disagree	1.92%	38
Don't know	2.68%	53
TOTAL		1,975



Q4 I'm demonstrating growth in literacy.

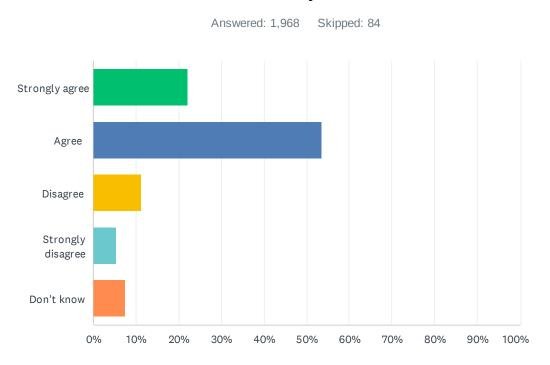
ANSWER CHOICES	RESPONSES	
Strongly agree	16.36% 32	23
Agree	59.22% 1,16	39
Disagree	12.26% 24	12
Strongly disagree	3.04%	50
Don't know	9.12% 18	30
TOTAL	1,97	74



ANSWER CHOICES	RESPONSES	
Strongly agree	21.39%	423
Agree	55.92%	1,106
Disagree	10.67%	211
Strongly disagree	4.04%	80
Don't know	7.99%	158
TOTAL		1,978

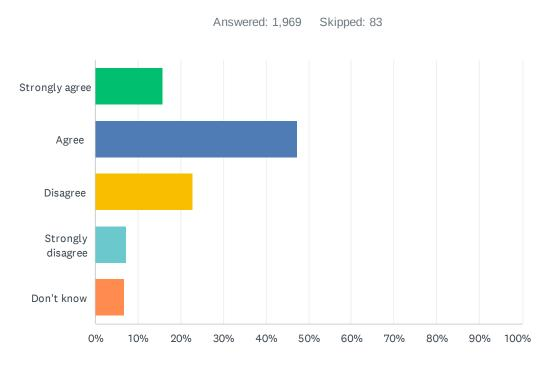
Q5 I'm demonstrating growth in numeracy.

Q6 I have an understanding of First Nations, Métis and Inuit culture and history.



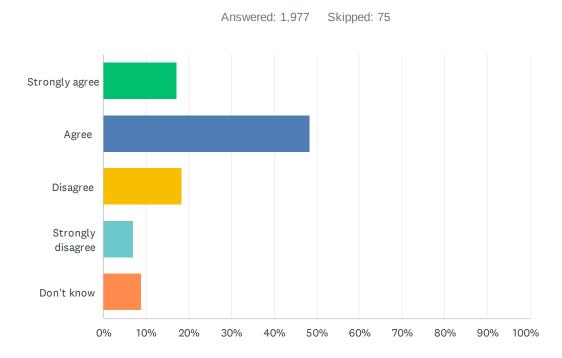
ANSWER CHOICES	RESPONSES	
Strongly agree	22.21%	437
Agree	53.56%	1,054
Disagree	11.38%	224
Strongly disagree	5.44%	107
Don't know	7.42%	146
TOTAL		1,968

Q7 I'm learning the knowledge, skills and attitudes necessary to be successful in life.

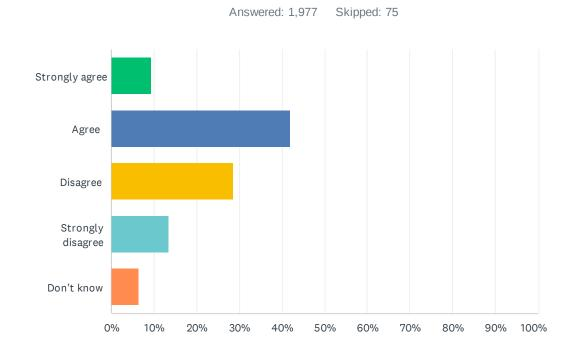


ANSWER CHOICES	RESPONSES	
Strongly agree	15.74% 3	310
Agree	47.38%	933
Disagree	22.85%	450
Strongly disagree	7.21%	142
Don't know	6.81% 1	134
TOTAL	1,9	969

Q8 I feel supported by my school as I prepare for life beyond high school.



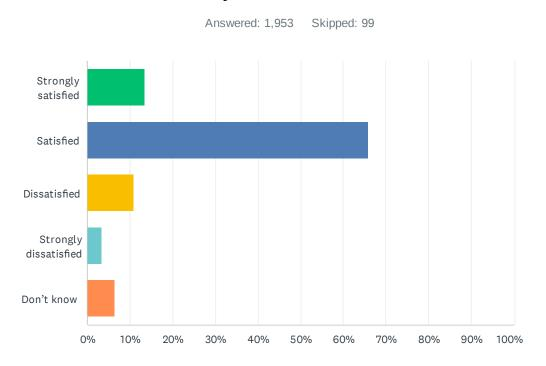
ANSWER CHOICES	RESPONSES	
Strongly agree	17.30% 3	342
Agree	48.36% 9	956
Disagree	18.41% 3	364
Strongly disagree	6.98% 1	.38
Don't know	8.95% 1	177
TOTAL	1,9	77



Q9 I find my school work interesting and am engaged in my learning.

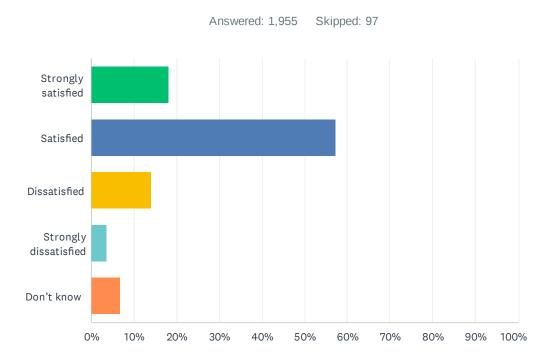
ANSWER CHOICES	RESPONSES	
Strongly agree	9.41%	186
Agree	42.08%	832
Disagree	28.53%	564
Strongly disagree	13.51%	267
Don't know	6.47%	128
TOTAL	1	,977

Q10 How satisfied are you with the quality of education you're receiving at your school?

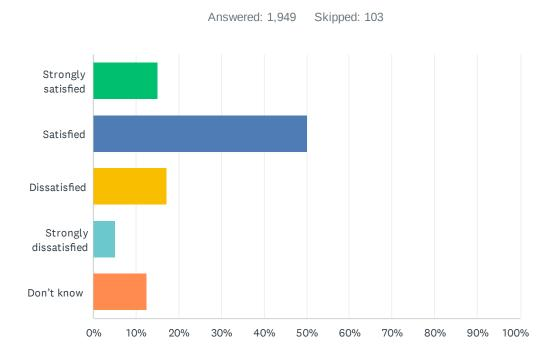


ANSWER CHOICES	RESPONSES	
Strongly satisfied	13.52%	264
Satisfied	65.80%	1,285
Dissatisfied	10.86%	212
Strongly dissatisfied	3.38%	66
Don't know	6.45%	126
TOTAL		1,953

Q11 How satisfied are you with the quality of teaching you're receiving?



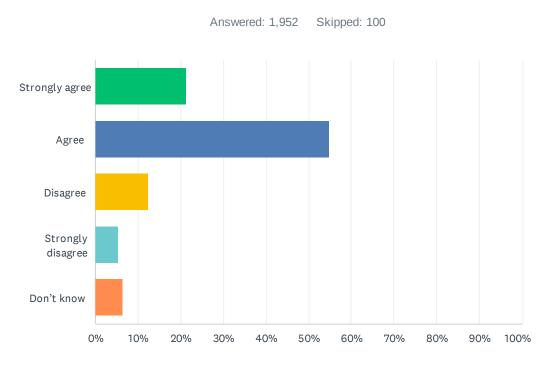
ANSWER CHOICES	RESPONSES
Strongly satisfied	18.16% 355
Satisfied	57.44% 1,123
Dissatisfied	14.02% 274
Strongly dissatisfied	3.53% 69
Don't know	6.85% 134
TOTAL	1,955



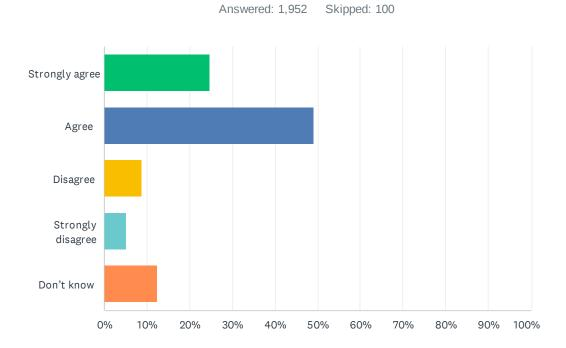
Q12 How satisfied are you with the leadership at your school?

ANSWER CHOICES	RESPONSES	
Strongly satisfied	15.03%	293
Satisfied	50.08%	976
Dissatisfied	17.34%	338
Strongly dissatisfied	5.03%	98
Don't know	12.52%	244
TOTAL	1,9	949

Q13 My school encourages students to be responsible, respectful and engaged citizens.



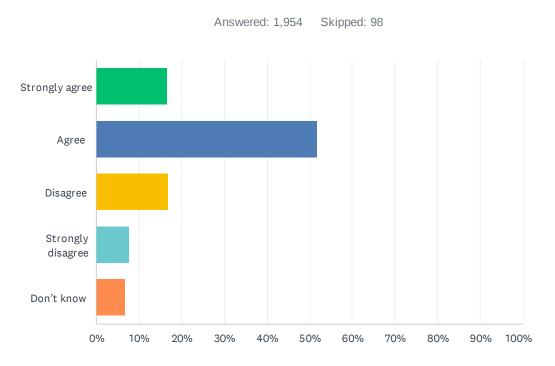
ANSWER CHOICES	RESPONSES	
Strongly agree	21.36%	417
Agree	54.82%	1,070
Disagree	12.30%	240
Strongly disagree	5.23%	102
Don't know	6.30%	123
TOTAL		1,952



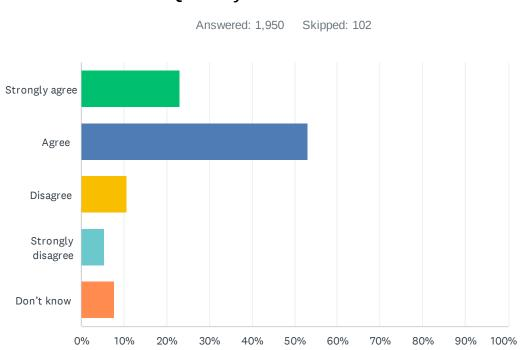
ANSWER CHOICES	RESPONSES	
Strongly agree	24.69%	482
Agree	49.08%	958
Disagree	8.81%	172
Strongly disagree	5.12%	100
Don't know	12.30%	240
TOTAL		1,952

Q14 The staff at my school care about me.

Q15 My school expects students to behave responsibly, and if not, they're dealt with fairly.



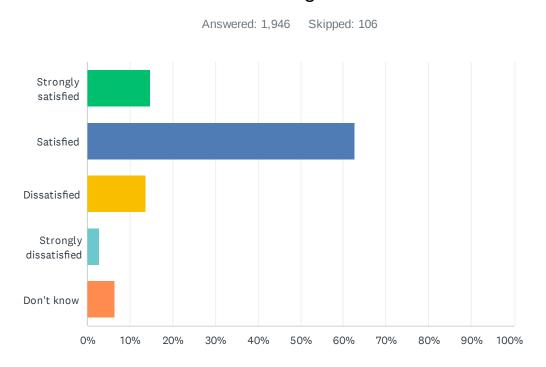
ANSWER CHOICES	RESPONSES	
Strongly agree	16.73%	327
Agree	51.89%	1,014
Disagree	16.89%	330
Strongly disagree	7.73%	151
Don't know	6.76%	132
TOTAL		1,954



ANSWER CHOICES	RESPONSES
Strongly agree	23.08% 450
Agree	53.18% 1,037
Disagree	10.72% 209
Strongly disagree	5.28% 103
Don't know	7.74% 152
TOTAL	1,950

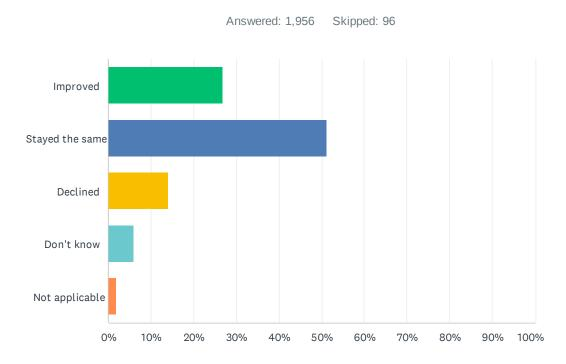
Q16 My school is safe.

Q17 How satisfied are you with the resources available to support your learning?

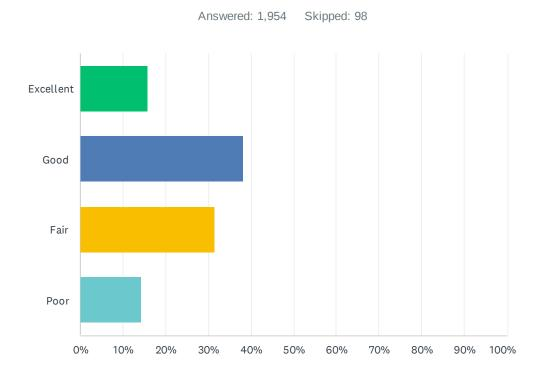


ANSWER CHOICES	RESPONSES	
Strongly satisfied	14.65%	285
Satisfied	62.59%	1,218
Dissatisfied	13.62%	265
Strongly dissatisfied	2.83%	55
Don't know	6.32%	123
TOTAL		1,946

Q18 In your opinion, has the quality of education you've experienced improved, stayed the same or declined in the past three years?



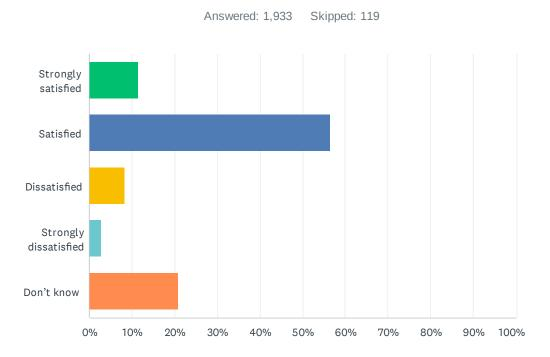
ANSWER CHOICES	RESPONSES	
Improved	26.94%	527
Stayed the same	51.18%	1,001
Declined	14.01%	274
Don't know	6.03%	118
Not applicable	1.84%	36
TOTAL		1,956



Q19 How do you rate the physical condition of your school?

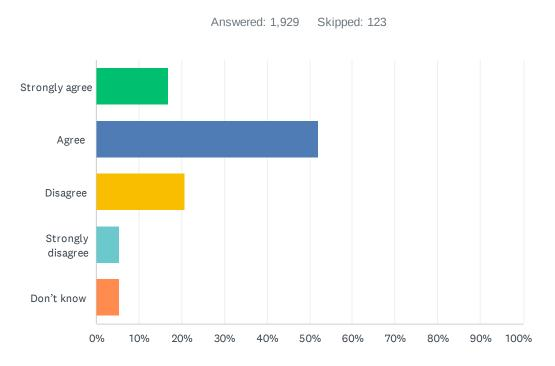
ANSWER CHOICES	RESPONSES	
Excellent	15.86%	310
Good	38.13%	745
Fair	31.63%	618
Poor	14.38%	281
TOTAL		1,954

Q20 How satisfied are you with the opportunities provided for your parents and caregivers to be involved in your education?Refer to the EIPS Parent Engagement overview for examples of involvement and engagement opportunities that help support student success.



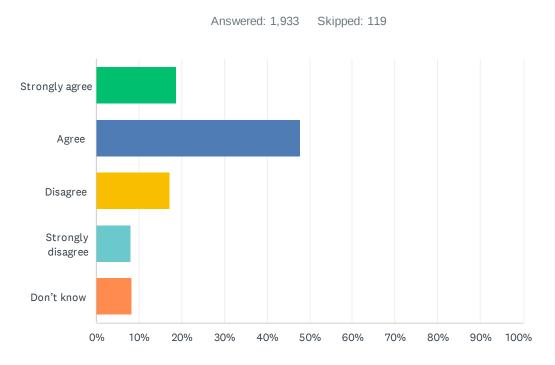
ANSWER CHOICES	RESPONSES	
Strongly satisfied	11.48%	222
Satisfied	56.44% 1	L,091
Dissatisfied	8.38%	162
Strongly dissatisfied	2.85%	55
Don't know	20.85%	403
TOTAL	1	L,933

Q21 Teachers keep me informed about my progress and achievement in my courses.



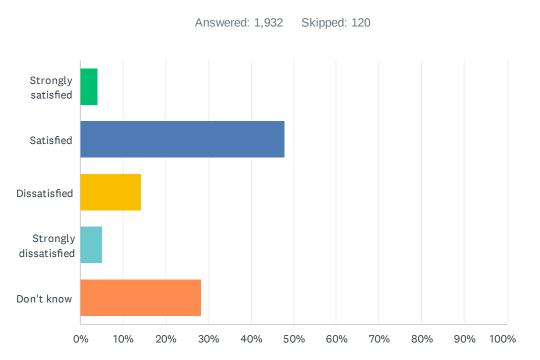
ANSWER CHOICES	RESPONSES	
Strongly agree	16.90%	326
Agree	51.94%	1,002
Disagree	20.63%	398
Strongly disagree	5.24%	101
Don't know	5.29%	102
TOTAL		1,929

Q22 I can openly and honestly communicate with teachers, staff and students at my school.



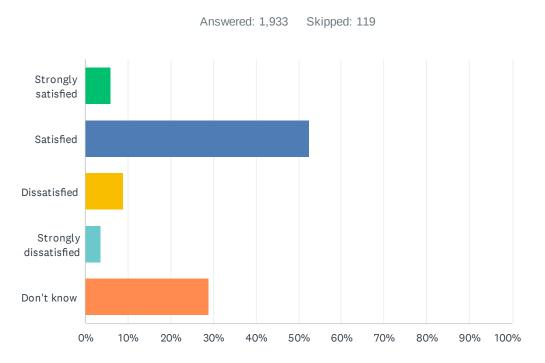
ANSWER CHOICES	RESPONSES	
Strongly agree	18.73% 36	62
Agree	47.75% 92	23
Disagree	17.23% 33	33
Strongly disagree	8.07% 15	56
Don't know	8.23% 15	59
TOTAL	1,93	33

Q23 How satisfied are you with the Division's commitment to engaging stakeholders—including students—about matters that affect decisionmaking and public education?Refer to the list of recent public engagement efforts throughout EIPS for examples of involvement and engagement opportunities.



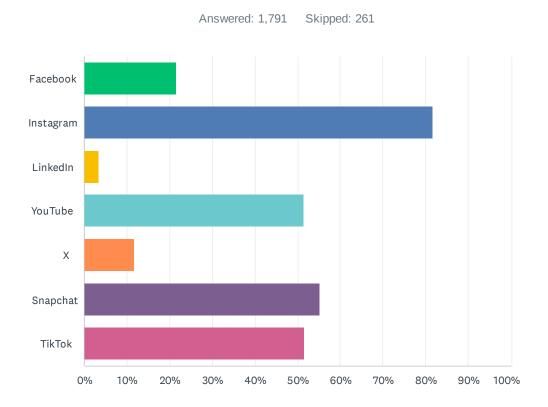
ANSWER CHOICES	RESPONSES
Strongly satisfied	4.14% 80
Satisfied	47.98% 927
Dissatisfied	14.34% 277
Strongly dissatisfied	5.18% 100
Don't know	28.36% 548
TOTAL	1,932

Q24 How satisfied are you with the Division's commitment to advocating for public education?Refer to the Board Advocacy page for examples of ongoing advocacy work of the Board of Trustees.

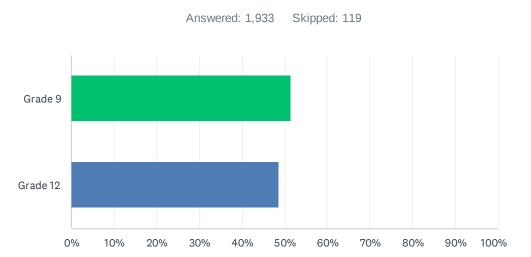


ANSWER CHOICES	RESPONSES	
Strongly satisfied	5.95%	115
Satisfied	52.46%	1,014
Dissatisfied	8.90%	172
Strongly dissatisfied	3.62%	70
Don't know	29.07%	562
TOTAL		1,933

Q25 The Division and schools often share news and information on social media. Which of the following social media platforms do you use? Check all that apply.



ANSWER CHOICES	RESPONSES	
Facebook	21.55%	386
Instagram	81.57%	1,461
LinkedIn	3.46%	62
YouTube	51.31%	919
x	11.78%	211
Snapchat	55.16%	988
TikTok	51.59%	924
Total Respondents: 1,791		



Q26 What grade are you currently in?

ANSWER CHOICES	RESPONSES	
Grade 9	51.32%	992
Grade 12	48.68%	941
TOTAL		1,933